Advisory Team Meeting #4 March 29, 2022

Stantec

100



Introductions

SPRING BRANCH ISD

Thayer Hutcheson **Travis Stanford** Max Buja **David Valerius** Noel Moreno

Memorial Drive Elementary, Principal Associate Superintendent for Operations Planning & Construction, Director Planning & Construction, Project Manager Planning & Construction, Project Manager

STANTEC ARCHITECTURE

Jennifer Henrikson Tracy Eich Gary Dunn Gin Kappler-Peeler Gretchen Diesel

Architect - Principal Architect - Senior Design Principal Architect - Senior Project Manager Architect - Senior Project Manager Interior Designer - Senior Interior Designer

HOOL

C

ഗ \succ

 \simeq \triangleleft

 \vdash Z ш

 \geq ш


ш

ш \geq പ \Box

MORIAL

ш

 \geq



Agenda

1. PAT Process: Project/Process Status Update

2. PAT Mtg #3: Recap Summary

Program Summary Design Guiding Principles Building Layout Options

3 PAT Mtg #4: Schematic Design Progress

Site Plan Overview Floor Plan Overview Building Massing Development

4. PAT Mtg #4: Engagement Activity

Exterior Architectural Expression

5. Next Steps: What's Happening Next

 \geq



ltem



PAT PROCESS OVERVIEW Project / Process Status Update



New Memorial Drive Elementary School – Project Scope

- Replacement of Memorial Drive Elementary School
 with new building and site elements
- Approx. 88,000 SF building per SBISD Educational Specifications
- Off Site Transition: Campus will relocate to South Transition Campus
 from January 2023 thru May 2024
- **18-20 months** total construction period
- August 2024 = New MDE opens

PAT Engagement – Project Advisory Team (PAT) Charge

OVERVIEW

A Project Advisory Team (PAT) will be chartered for the planning of a replacement for **Memorial Drive Elementary School** under the school's project in the 2017 Bond Program.

CHARGE

The PAT will work collaboratively and cooperatively with the architect and SBISD Project Manager **to conceptualize**, **develop and refine the project's goals and design**.

The PAT will <u>advise on recommendations</u> regarding the interior and exterior appearance of the replacement of Memorial Drive Elementary School.

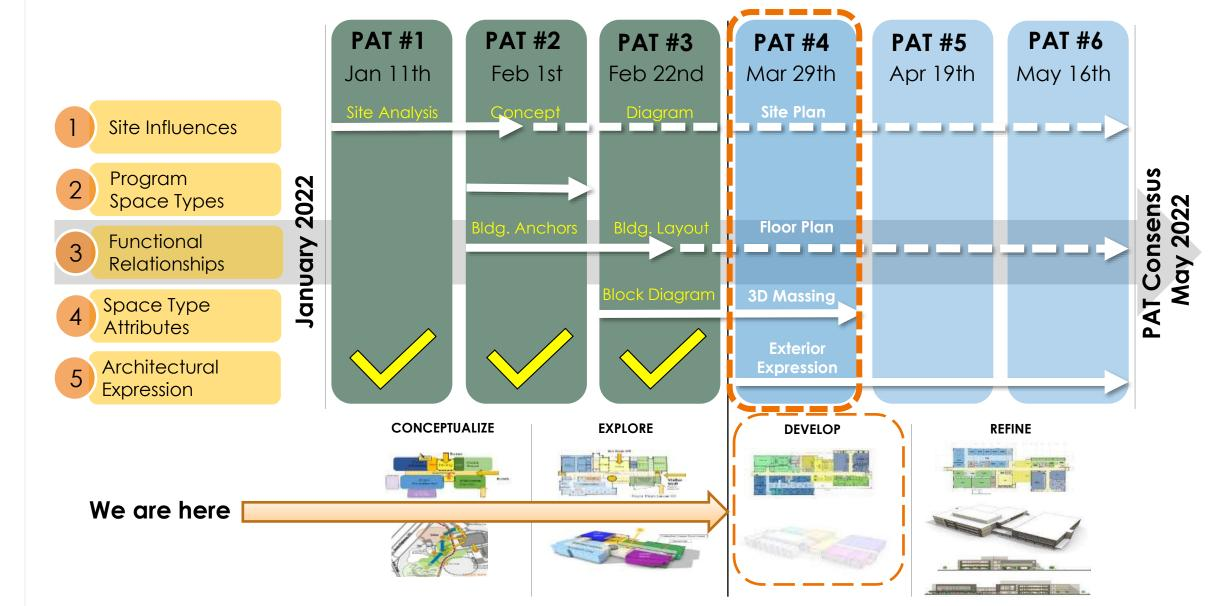
The PAT will reach a proposed recommendation through <u>consensus</u>.

These <u>recommendations will be presented</u> to the <u>Superintendent</u> + <u>Board of Trustees for approval</u>. The Board of Trustees may act upon the recommendations developed with PAT input by approving, amending, altering or not approving all or any part of the recommendations.

Areas of focus from which the <u>PAT should refrain include</u> recommendations regarding school programs, policies and procedures, boundaries of district facilities, instructional arrangements and/or educational pedagogy decided upon and/or subject to District, State and Federal laws.

CHOOL

PAT Engagement – Process Overview | Status Update





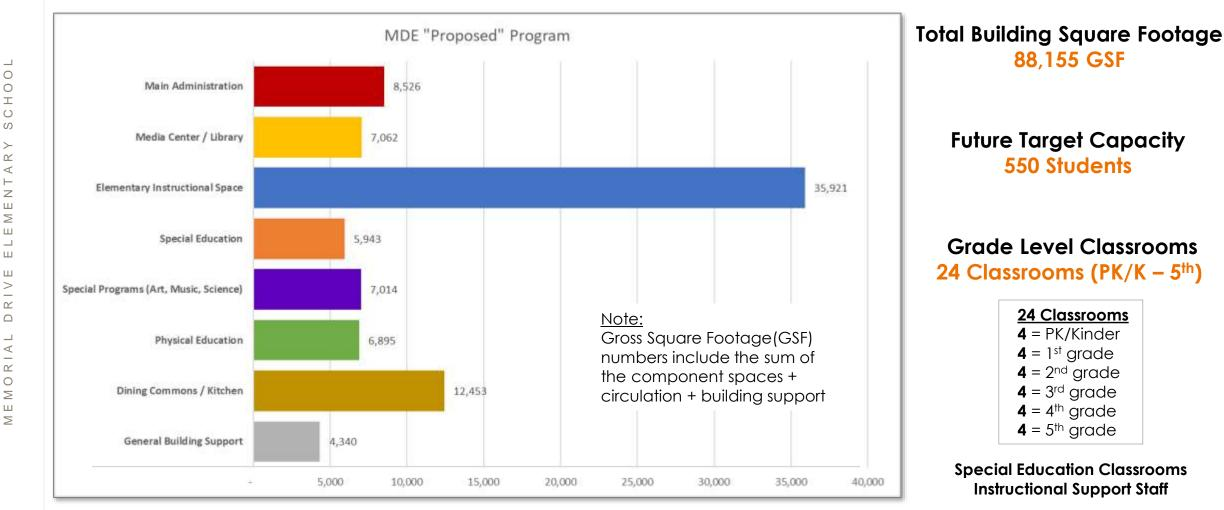
ltem



PAT MEETING #3 - RECAP



PAT Mtg#3 Information: "Proposed" Building Program Overview



PAT Mtg#3 Engagement: MDE Guiding Principles Confirmation

PAT = UNANIMOUS APPROVAL

MDE DESIGN - GUIDING PRINCIPLES

Engage the Intimate Natural Setting

Maintain the small neighborhood school character that engages the natural setting with views and access to outdoor areas.

Celebrate our MDE Community

Support and promote a caring close-knit family environment that fosters connection among students, staff, and parents during and after school.

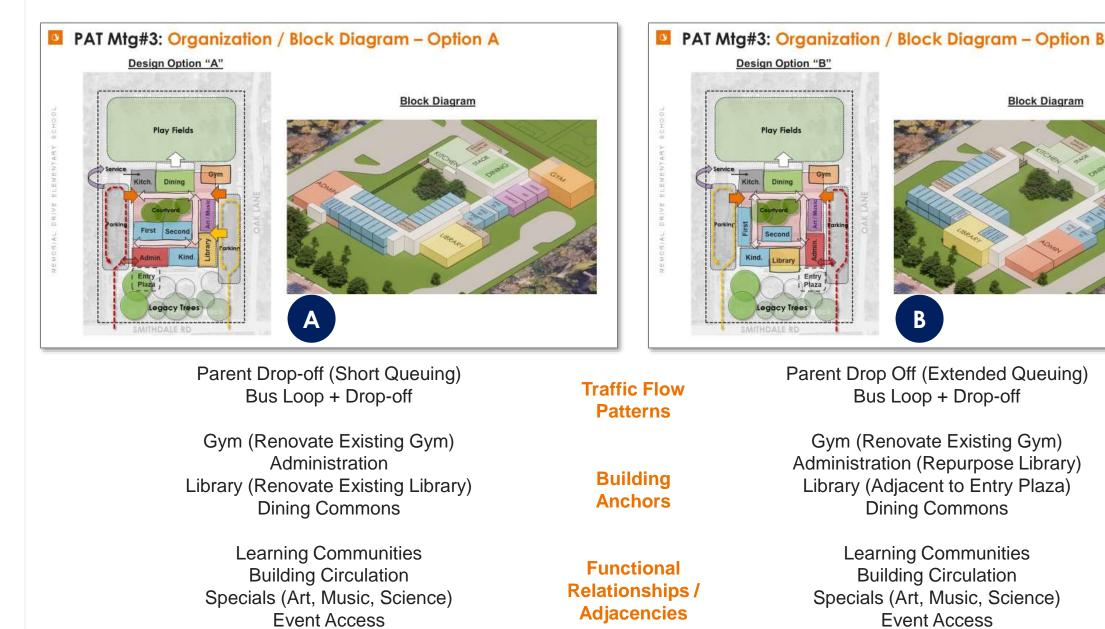
Perpetuate Our Traditions

Keep the qualities of tradition, community and family in the new design with active hands-on teaching and learning spaces indoor and outdoor.

Demonstrate Our Values

Focus on building student character and promoting the development of the individual as a future citizen.

PAT Mtg#3 Engagement: Explore Building Organization Concepts



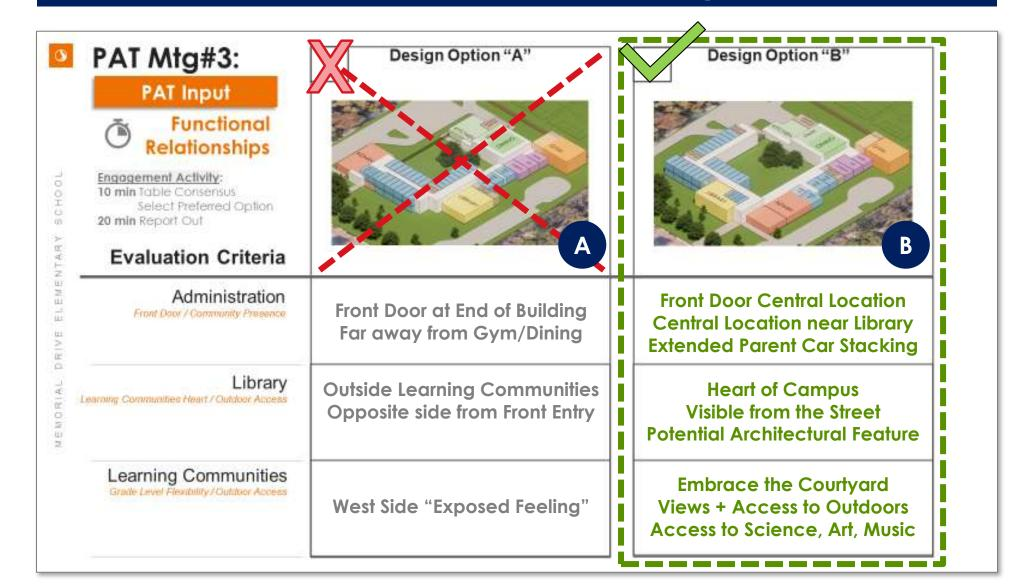
0

Page 11

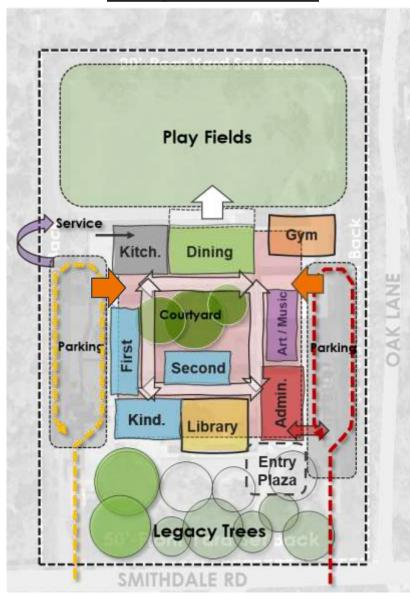
 \geq

PAT Mtg#3 Engagement: <u>Result</u> = Select Preferred Concept

PAT UNANIMOUS CHOICE = Option "B"

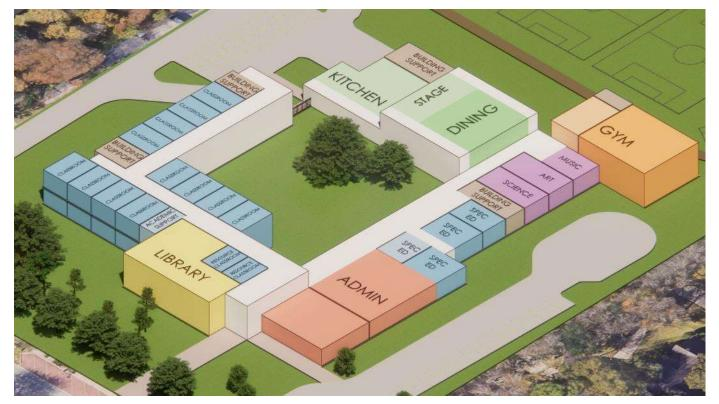


PAT Mtg#3: Organization / Block Diagram – Option B



Design Option "B"

Block Diagram



Administration Front Door Central Location Central Location near Library Extended Parent Car Stacking

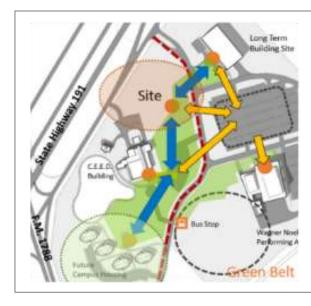
Library / Media Center Heart of Campus Visible from the Street Potential Architectural Feature

Learning Communities

Embrace the Courtyard Views + Access to Outdoors Access to Science, Art, Music

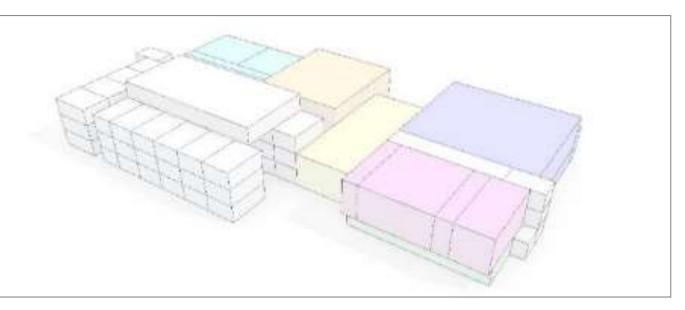
ltem








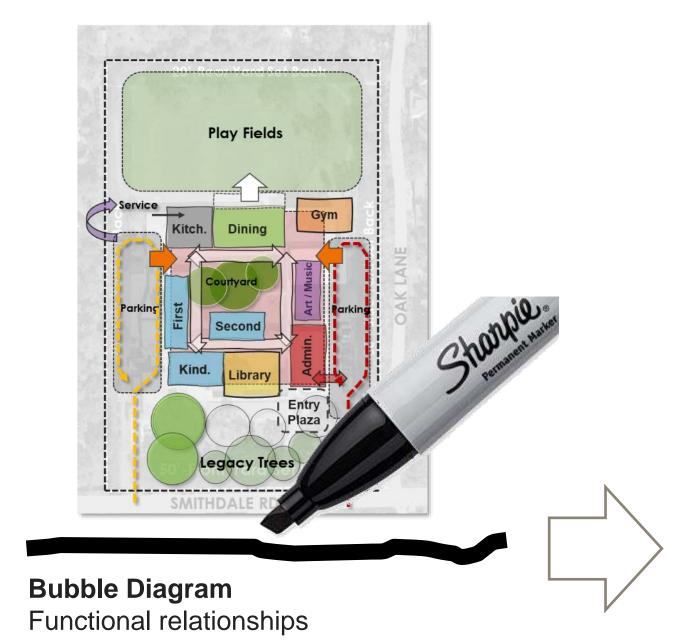
Review Design Progress + Seek Feedback: Site Plan | Floor Plan | 3D Massing



PAT Mtg#4 Information: Moving from Concept to Schematic Design



PAT Mtg#4 Information: Moving from Concept to Schematic Design





Line Diagram Spaces shown accurately / scale

PAT Mtg#4 Information: Schematic Design | Site Plan

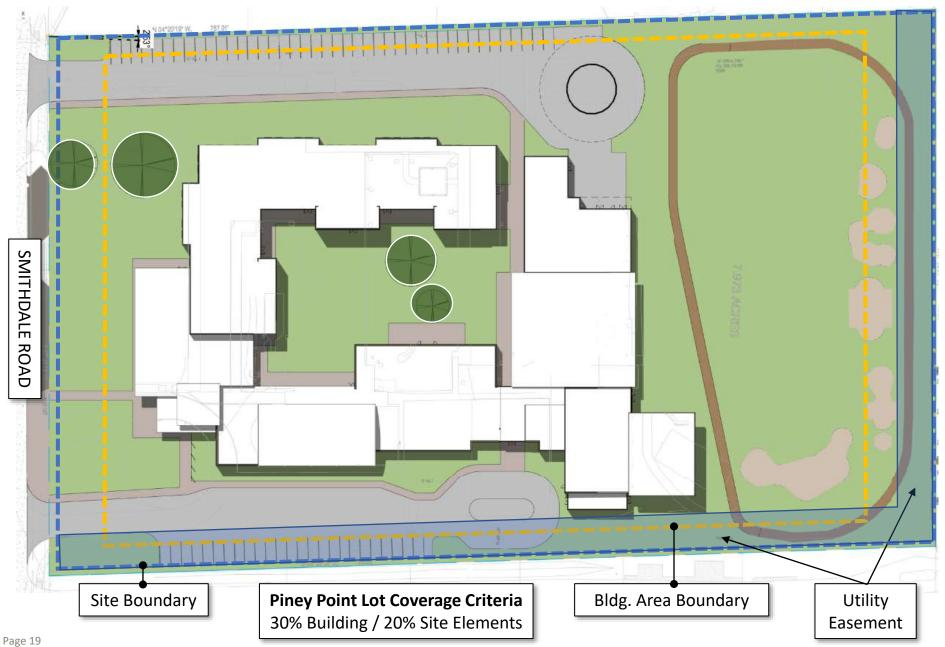


PAT Mtg#4 Information: Schematic Design

MDE Schematic Design Site Plan Overview



PAT Mtg#4 Information: Schematic Design ٩



MDE Schematic Design Site Plan Overview

Site Plan (Survey, Building, trees, utility) **Existing Building Perimeter** Existing Gym & Library Parent drop-off/ Visitor entry Bus drop-off **Building Services Play Fields** Front Plaza After Hours Building Access



Site Plan (Survey, Building, trees, utility) Existing Building Perimeter Existing Gym & Library Parent drop-off/ Visitor entry Bus drop-off **Building Services** Play Fields Front Plaza After Hours Building Access



Site Plan (Survey, Building, trees, utility)

Existing Building Perimeter

Existing Gym & Library

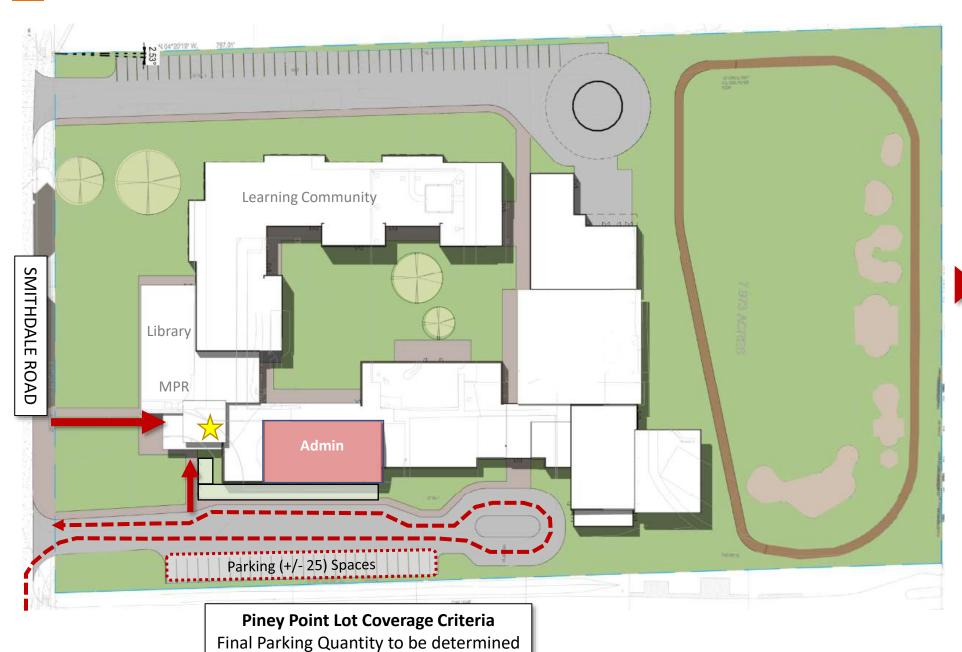
Parent drop-off/ Visitor entry

Bus drop-off

Building Services

Play Fields

Front Plaza



Site Plan (Survey, Building, trees, utility)

Existing Building Perimeter

Existing Gym & Library

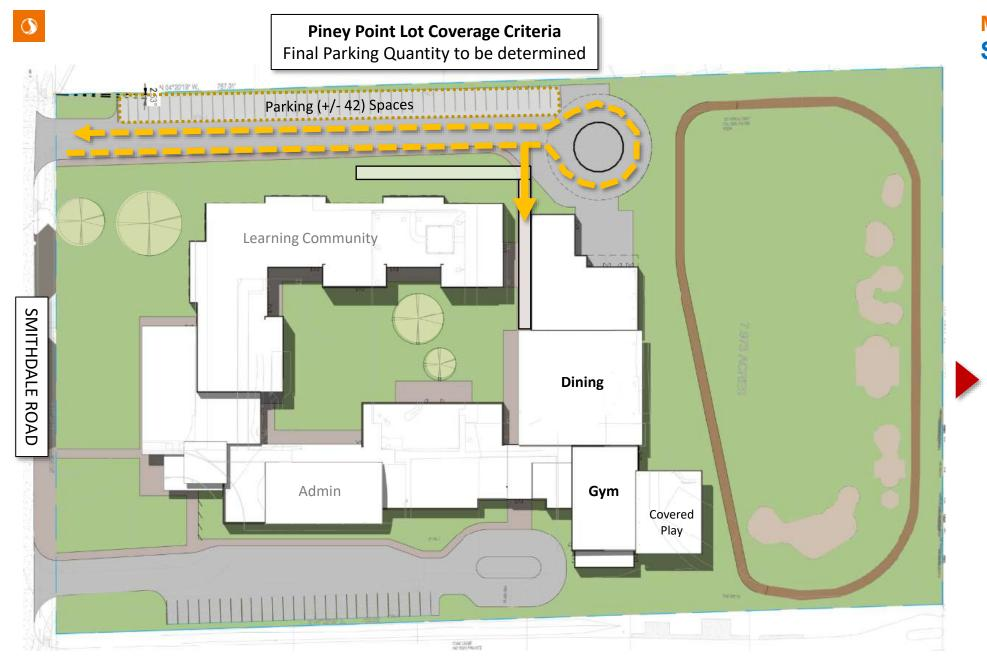
Parent drop-off/ Visitor entry

Bus drop-off

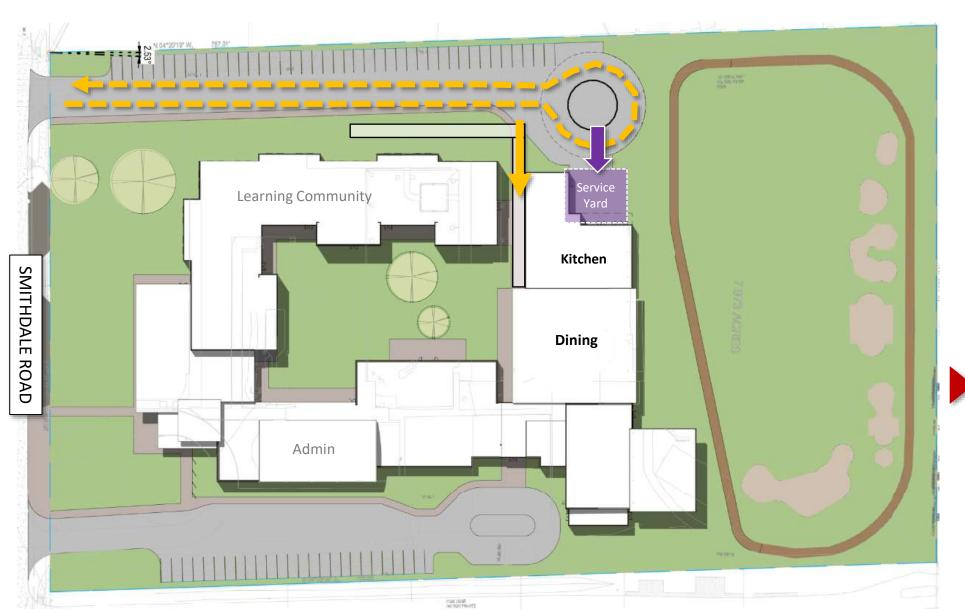
Building Services

Play Fields

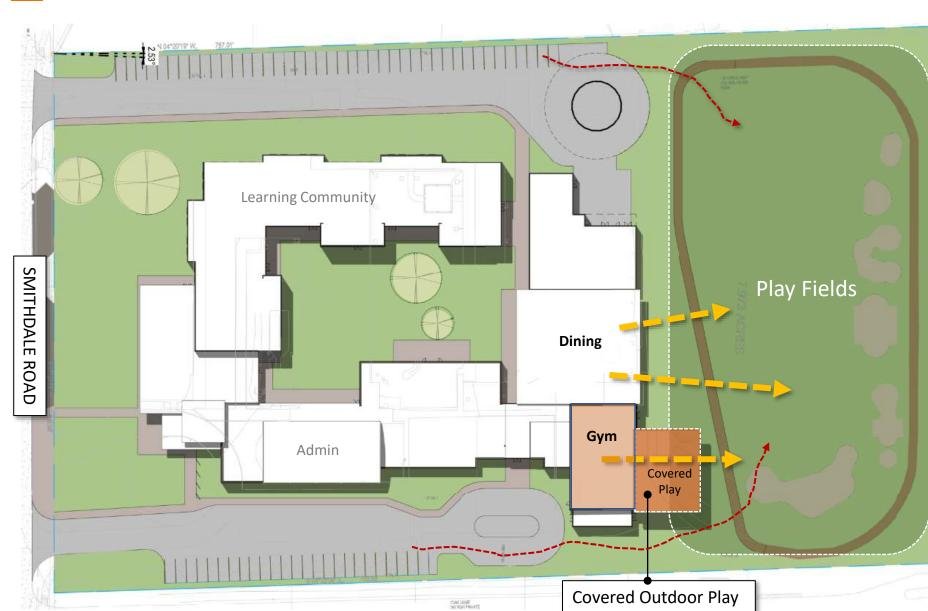
Front Plaza



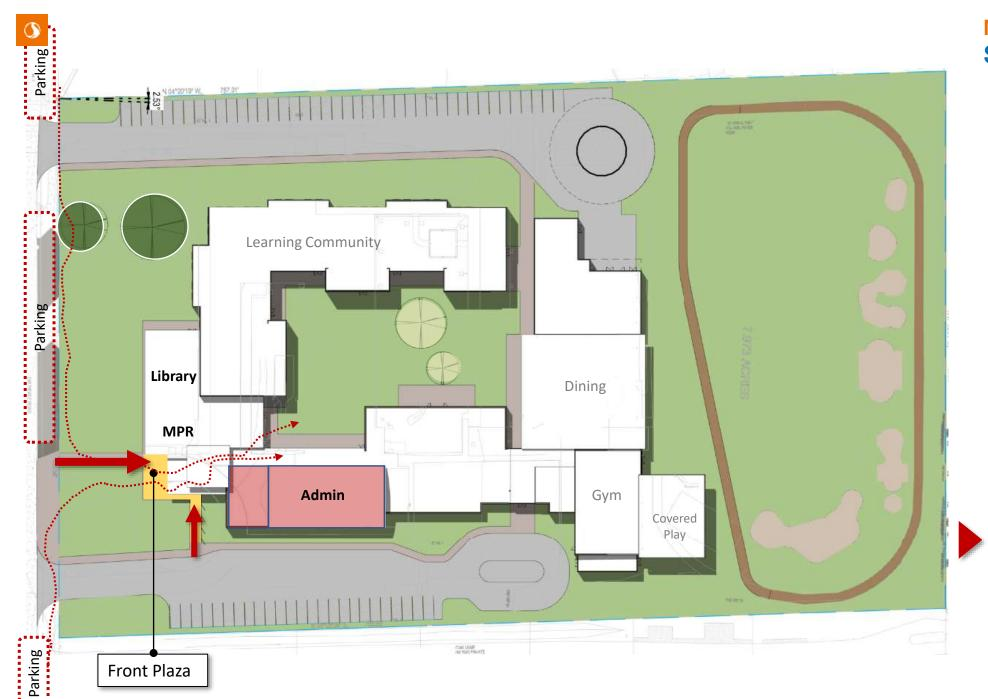
Site Plan (Survey, Building, trees, utility) **Existing Building Perimeter** Existing Gym & Library Parent drop-off/ Visitor entry Bus drop-off **Building Services** Play Fields Front Plaza



Site Plan (Survey, Building, trees, utility) Existing Building Perimeter Existing Gym & Library Parent drop-off/ Visitor entry Bus drop-off **Building Services Play Fields** Front Plaza After Hours Building Access



Site Plan (Survey, Building, trees, utility) Existing Building Perimeter Existing Gym & Library Parent drop-off/ Visitor entry Bus drop-off **Building Services Play Fields** Front Plaza After Hours Building Access



Site Plan (Survey, Building, trees, utility) Existing Building Perimeter Existing Gym & Library Parent drop-off/ Visitor entry Bus drop-off **Building Services Play Fields** Front Plaza



Site Plan (Survey, Building, trees, utility) Existing Building Perimeter Existing Gym & Library Parent drop-off/ Visitor entry Bus drop-off **Building Services Play Fields** Front Plaza After Hours Building Access

٩ **PAT Mtg#4 Information:** Schematic Design | Floor Plans

Serving

Dining

Music

Gym

Play

PK / Kinder Library MPR

First Floor Plan

- Administration
- Library + Multi-Purpose ٠
- $PK/K + 1^{st} + 2^{nd}$ Grade ٠
- Educational Support Spaces ٠

Admin

1st Grade

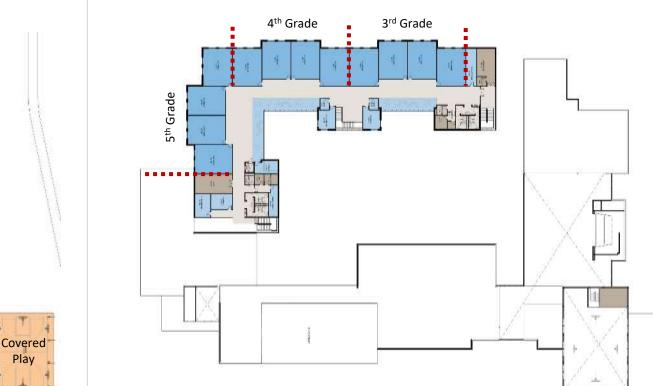
2nd Grade

常事

Science Art

Special Education

- **Special Education**
- Art, Science, Music
- Gym + Covered Play
- Dining / Kitchen



Second Floor Plan

- $3^{rd} + 4^{th} + 5^{th}$ Grade
- **Educational Support Spaces**


24 Classrooms 4 = PK/Kinder $4 = 1^{st}$ grade

- $4 = 2^{nd}$ grade
- $4 = 3^{rd}$ grade
- $4 = 4^{\text{th}}$ grade $4 = 5^{\text{th}}$ grade

ΕMΟ ≥

0 0 Т C S \succ Ľ \triangleleft \vdash Z ш \geq ш _ ш ш >് < 2





 \geq



First Floor Plan

Administration Library & Multi-Purpose Grade Level Pods (PK/K - 5th) Courtyard Art, Science & Music Special Education Gym & Outdoor Play Dining

Kitchen & Service

 \geq Ľ

 \vdash

 \geq

Ш >



First Floor Plan

Administration

Library & Multi-Purpose

Grade Level Pods (PK/K - 5th)

Courtyard

Art, Science & Music

Special Education

Gym & Outdoor Play

Dining

Kitchen & Service



First Floor Plan Administration Library & Multi-Purpose Grade Level Pods (PK/K - 5th) Courtyard Art, Science & Music **Special Education** Gym & Outdoor Play Dining Kitchen & Service



First Floor Plan Administration Library & Multi-Purpose Grade Level Pods (PK/K - 5th) Courtyard Art, Science & Music **Special Education**

Gym & Outdoor Play

Dining

Kitchen & Service



First Floor Plan Administration Library & Multi-Purpose Grade Level Pods (PK/K - 5th) Courtyard Art, Science & Music Special Education Gym & Outdoor Play Dining Kitchen & Service



First Floor Plan Administration Library & Multi-Purpose Grade Level Pods (PK/K - 5th) Courtyard Art, Science & Music **Special Education** Gym & Outdoor Play Dining Kitchen & Service



First Floor Plan Administration Library & Multi-Purpose Grade Level Pods (PK/K - 5th) Courtyard Art, Science & Music Special Education Gym & Outdoor Play Dining Kitchen & Service

0 Ο



MDE Schematic Design Floor Plan Elements

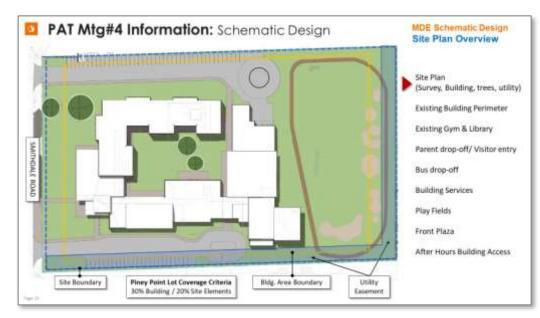
First Floor Plan Administration Library & Multi-Purpose Grade Level Pods (PK/K - 5th) Courtyard Art, Science & Music **Special Education** Gym & Outdoor Play Dining Kitchen & Service



MDE Schematic Design Floor Plan Elements

First Floor Plan Administration Library & Multi-Purpose Grade Level Pods (PK/K - 5th) Courtyard Art, Science & Music **Special Education** Gym & Outdoor Play Dining Kitchen & Service

PAT Mtg#4 Engagement: Schematic Site + Floor Plans





Does the Schematic Design Respond to Guiding Principles?

PAT Poll

MDE DESIGN - GUIDING PRINCIPLES

Engage the Intimate Natural Setting

Maintain the small neighborhood school character that engages the natural setting with views and access to outdoor areas.

Celebrate our MDE Community

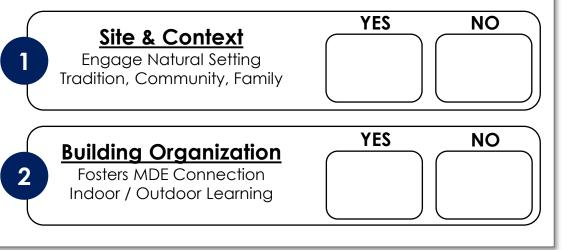
Support and promote a caring close-knit family environment that <u>fosters</u> <u>connection</u> among students, staff, and parents during and after school.

Perpetuate Our Traditions

Keep the qualities of tradition, community and family in the new design with active hands-on teaching and learning spaces indoor and outdoor.

Demonstrate Our Values

Focus on building student character and promoting the development of the individual as a future citizen.



ltem



PAT MEETING #4

PAT Engagement: Architectural Expression

Explore Architectural Expression "Elements"

Masonry | Steel | Wood | Glass – Texture, Pattern, Transparency



Composition | Tone | Shape | Scale | Materiality

PAT Mtg#4 Engagement: Preliminary 3D Building Massing



PAT Mtg#4 Engagement: Preliminary 3D Building Massing



PAT Mtg#4 Engagement: Preliminary 3D Building Massing



PAT Mtg#4 Engagement: MDE Surrounding Residential Context

Common Thread: Natural Setting & Scale



Materials: Brick – Stone – Stucco - Wood









Type: Modern – Traditional - Transitional

PAT Mtg#4 Engagement: Architectural Expression

"Rules" of Engagement Discussion:

We are seeking <u>PAT Input</u> on the Exterior Architectural Expression

These images are <u>NOT</u> the proposed design

Stantec will highlight the "<u>Element Attribute</u>" of the image shown

Review / Discuss 5 "Attributes" from Selected Images:

Composition Tone Shape Scale Materiality

<u>PAT Feedback</u>: Individual Completion of Architectural Expression Worksheet

PAT Mtg#4 Engagement: Architectural Expression

Keep the MDE Guiding Principles in Mind

MDE DESIGN - GUIDING PRINCIPLES

Engage the Intimate Natural Setting

Maintain the small neighborhood school character that engages the natural setting with views and access to outdoor areas.

Celebrate our MDE Community

Support and promote a caring close-knit family environment that fosters connection among students, staff, and parents during and after school.

Perpetuate Our Traditions

Keep the qualities of tradition, community and family in the new design with active hands-on teaching and learning spaces indoor and outdoor.

Demonstrate Our Values

Focus on building student character and promoting the development of the individual as a future citizen.

1. Composition

As viewed from the street, what does the building communicate?

Formal: Institutional, Public & Civic



Symmetrical

Informal: Casual, Natural & Approachable



SCHOO

്

2. Tone & Tenor

How does the composition of building materials look and feel?

Neutral Tones & Natural Materials: Compliment the Landscape = Warm, Blended, Natural



Masonry, Wood, Glass

Masonry, Wood, Glass

Masonry, Glass, Stone



Colorful Tones & Vibrant Materials: Contrast the Landscape = Bright, Vibrant, Colorful



Masonry, Metal, Glass

Metal, Wood, Glass

Metal, Glass

Masonry, Metal, Glass







How does the building shape relate to the surrounding context?

Orthogonal & Geometric:



Bold Entry

Colorful Accents



Natural Colors

Organic & Sculptural:

Traditional Shapes

Sloped Roof Lines

Attention Getting = Shape



Tall, Vertical Entry



Angular Shapes

Sculptural Roof Lines

4. Scale

View from a Distance – What is the identity statement for the building? Front Entry Experience – How does the front entry approach feel?



Vertical Entry Feature

Attention Getting Object viewed from a distance

Neutral



Balanced Composition

Sculptural Element balanced by horizontal entry

Horizontal



Natural Composition

Horizontal Planes blend with natural landscape 0

Ο

Т \odot

S \geq ് \triangleleft Z ш \geq ш

5. Materiality

How do the building materials (quantity, composition and type) shape the exterior?



Materials shape Massing

Large Shapes, Multiple Materials break down the building scale (Masonry, Glass, Metal, Wood)

Field Material with Accents

Field Material = Brick Accents = Multiple Material (Glass, Metal, Wood)

Single Type of material



Single Field Material

Field Material = One Material Limited Accents (Texture, Shape)

PAT Mtg#4 Engagement: Individual Response Worksheet

PAT Input Architectural Expression

Engagement Activity: 10-15 min Individual Input

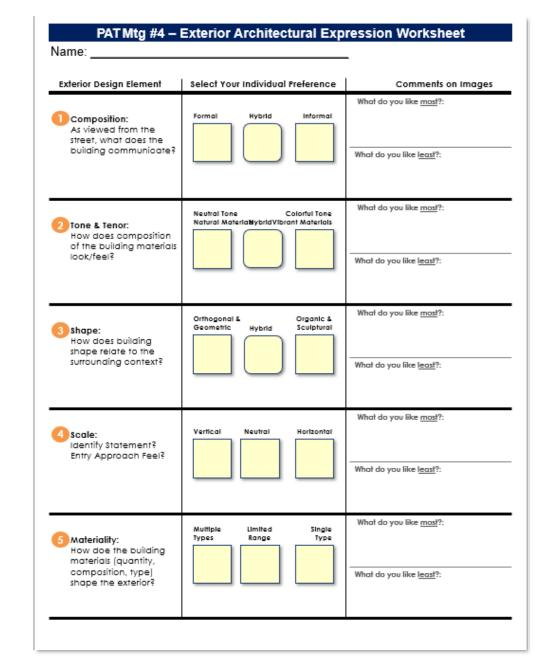
Select <u>YOUR</u> Preferred Choice for each of the 6 Architectural Expression Design Elements:

- Composition
- Tone & Tenor
- Shape
- Scale
- Materiality

Provide <u>Comments</u> on what you like the most about the image(s) you have seen.

We will collect these worksheets and see where we have consensus from the PAT.

THANK YOU for your feedback in shaping the design of the New Memorial Drive ES!



Page 52



0

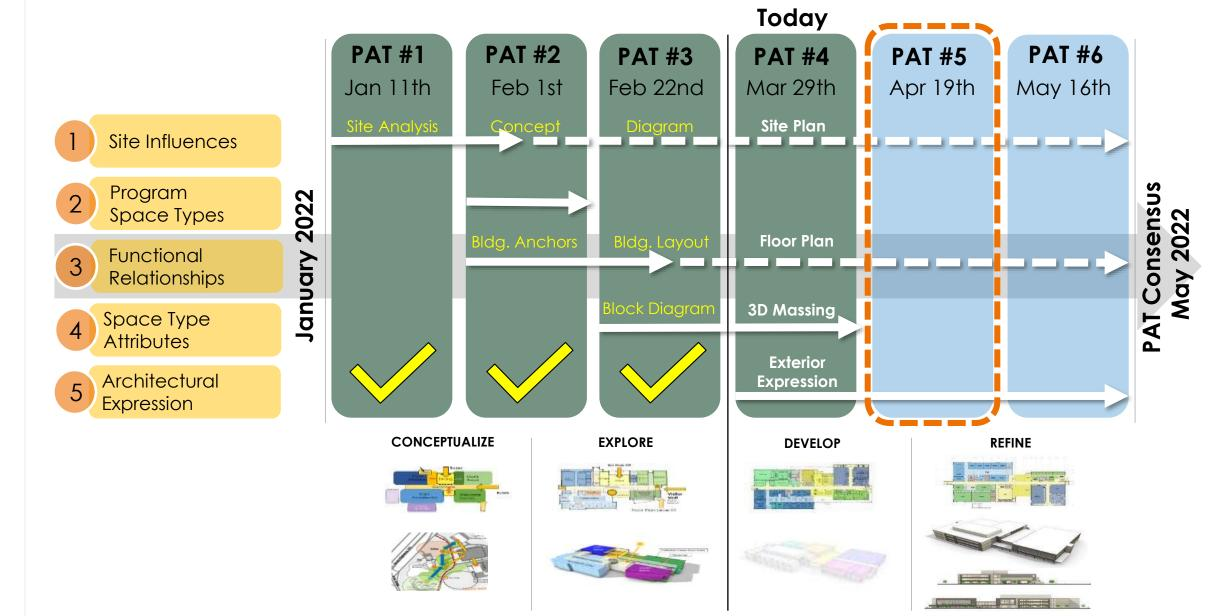
ltem




NEXT STEPS



Next Steps – PAT Engagement Process




PAT Meeting #5 – What's Happening Next?



Review Progress of Proposed Design

Updated Plan Layout **3D Exterior Expression** +**Explore Interior Expression "Elements"** Color | Shape | Pattern | Materiality



See you at PAT Mtg #5

April 19, 2022 3:45 PM

Memorial Drive ES