

Meeting #2: Feb 5, 2019



Welcome & Introductions

Spring Branch ISD

- Scott Muri
- Jennifer Blaine
- Travis Stanford
- Kris Drosche
- Lisa Weir

- Ed.D Superintendent of Schools
- Ed.D Assoc. Superintendent of Talent and Operations
- **Director of Planning & Construction**
- Planning & Construction Project Manager
- Memorial High School Principal

Stantec Architects


- Jennifer Henrikson Principal Architect
- Tracy Eich **Principal - Architect**
- Mark Jackson Senior Project Manager – Architect
- Jon Pippert Senior Project Architect – Architect

Project Advisory Team (PAT)

MHS Community/Faculty/Student Members (20+ person group)

Agenda: PAT Meeting #2

5 mins:	1.	Welcome & Introductions + Overview PAT Charge PAT Process + Objectives/Goals Project Scope Project Schedule
5 mins:	2.	PAT Meeting #1: Recap Meeting Highlights and PAT Input Feedback
5 mins:	3.	MHS Program: Overview Program Elements
45 mins:	4.	MHS Schematic Design Considerations Site Plan Floor Plans Teaching and Learning
5 mins:	5.	Closing Remarks Wrap-up / Next Steps



•

Welcome + Meeting Overview

MHS Project Advisory Team (PAT) - Charge

OVERVIEW

A Project Advisory Team (PAT) will be chartered for the planning of Phase I (Additions and Renovations) for **Memorial High School** under the school's project in the 2017 Bond Program.

Each PAT is an advisory ad hoc committee, representing the various stakeholders of a school community. As such, the PAT is chartered for a defined purpose and time and holds no statutory authority.

The goal of the PAT is to ensure that parents, staff and community members have the opportunity to take part in the planning and design of new schools.

The PAT members will serve as communicators to and from the community during the schematic design and development phases of the project and participate in discussions that will lead to recommendations. The PAT concludes its work once construction begins.

PAT Charge



Welcome + Meeting Overview

MHS Project Advisory Team (PAT) - Charge

CHARGE

Each Project Advisory Team (PAT) member is charged with **providing input into planning and** design development of Phase I (Additions and Renovations) of Memorial High School.

The PAT will meet in a series of meetings from initial planning through design to the start of construction.

The PAT will work collaboratively and cooperatively with the architect and SBISD Project Manager to conceptualize, develop and refine the project's goals and design.

The PAT will reach a proposed recommendation through consensus.

Any concerns identified by the PAT members should immediately be brought to the attention of the SBISD Project Manager.

The PAT will advise on recommendations regarding the planning and development of the Phase I of Memorial High School.

PAT Charge



Welcome + Meeting Overview

MHS Project Advisory Team (PAT) - Charge

CHARGE (continued)

These <u>recommendations will be presented</u> by the project's architects:

- 1) to the **Superintendent of Schools**, and based on approval from the Superintendent,
- 2) to the **Board of Trustees** for their approval. All recommendations must be in alignment with the District's Educational Specifications and Design and Construction Standards.

The Board of Trustees may act upon the recommendations developed with PAT input by approving, amending, altering or not approving all or any part of the recommendations.

Areas of focus from which the PAT should refrain include recommendations regarding school programs, policies and procedures, boundaries of district facilities, instructional arrangements and/or educational pedagogy decided upon and/or subject to District, State and Federal laws.

Project Advisory Teams are essential participants in the planning and design process. Team members are asked to agree to participate in various meetings throughout the process.

PAT Charge

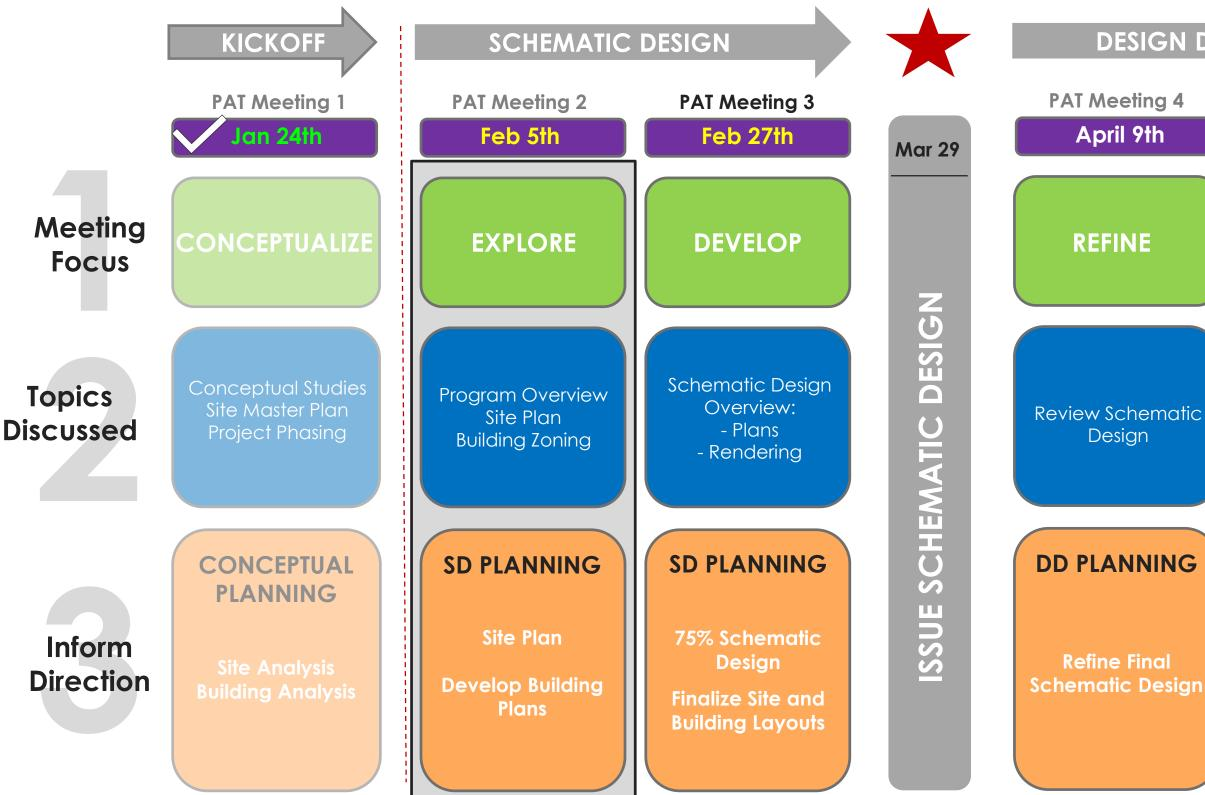






Meeting Schedule

Memorial HS | PAT Engagement Process



PAT Process + Objectives/Goals



DESIGN DEVELOPMENT

PAT Meeting 5

May 14th



Design Development Overview: - Plans - Rendering

DD PLANNING

Final Design Discussion

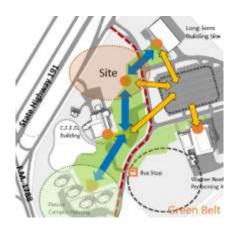


June 28



CONCEPTUALIZE

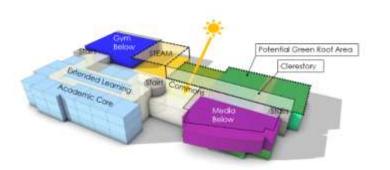




Concept-Ideas Diagrams

EXPLORE

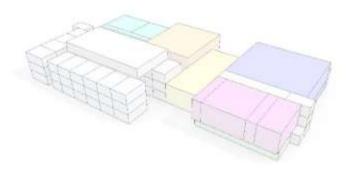




Concept-Floor Plans 3-D Blocking & Stacking

DEVELOP





Floor Plans – Furnishings Building Shape & Massing

Revit Plans Architectural Expression



REFINE



Project Scope

- Additions and Renovations of Memorial High School (Phase I of Ο the Masterplan)
- On Site Construction and Transition Ο
- Estimated 140,000 SF new Multi-Level Building per SBISD High Ο **School Educational Specifications**
- Demolition of Aqua Wing, White Wing, Green Wing, and Science Ο Buildings
- Renovations to remaining spaces to include MEP upgrades, Ο security, life safety, and minor cosmetic improvements
- Site work to include: Tennis relocation, additional parking and Ο vehicle stacking, parent drop, bus loop, and one artificial turf field
- Estimated 2 year construction + Summer/Fall 2019 work Ο



Proposed Project Schedule

Schematic Design Phase January - March 2019

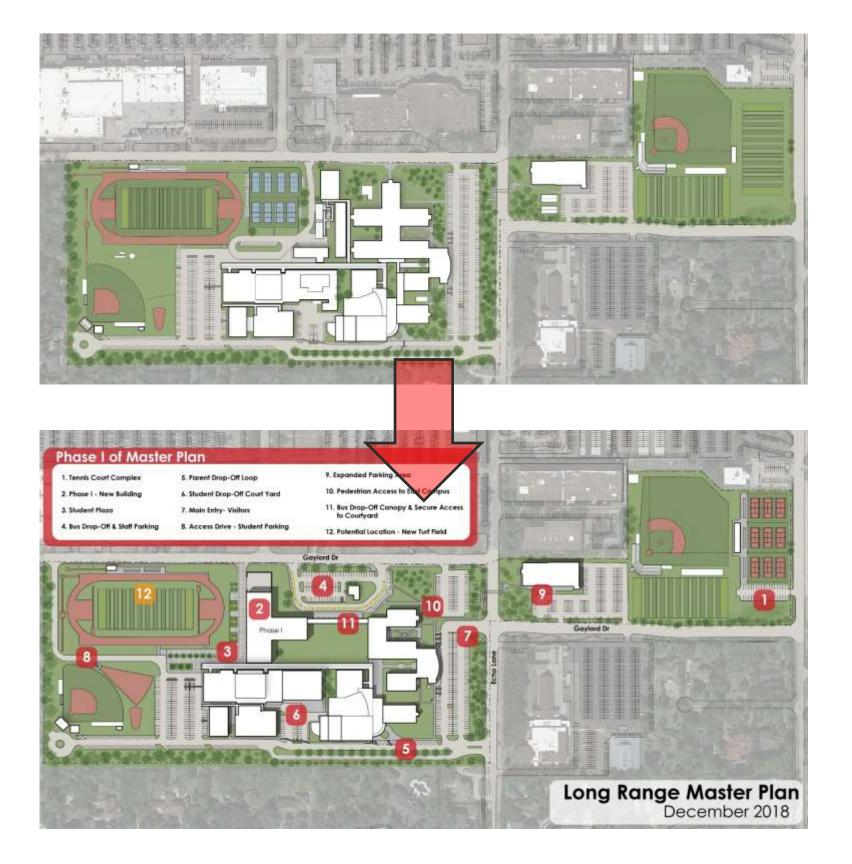
- PAT Meeting #1: January 24, 2019 \checkmark
- PAT Meeting #2: February 5, 2019
- PAT Meeting #3: February 27, 2019 Ο
- Design Development Phase April June 2019
 - PAT Meeting #4: April 9, 2019 0
 - PAT Meeting #5: May 14, 2019 0
- Construction Documents July – November 2019
- Procurement & Permitting Dec 2019 March 2020
 - GMP/Construction Contract recommendation to the Board of \bigcirc Trustees: March 2020
- Construction Administration April 2020 June 2022*
 - *Summer/Fall 2019 \bigcirc
 - Renovation work Summer #2 2020 (and 2021 if needed) Ο
 - Complete New Building; approx. April 2022
 - Demolition of Existing Buildings; approx. April June 2022 Ο



Agenda: PAT Meeting #2

5 mins:	 1. Welcome & Introductions + Overview PAT Charge PAT Process + Objectives/Goals Project Scope Project Schedule
5 mins:	2. PAT Meeting #1: Recap Meeting Highlights and PAT Input Feedback
5 mins:	3. MHS Program: Overview Program Elements
45 mins:	 4. MHS Schematic Design Considerations Site Plan Floor Plans Teaching and Learning
5 mins:	5. Closing Remarks Wrap-up / Next Steps

viap-up/next Steps



1. Phase I Overview

- •
- **New Phase-I Building** •
- •
- and Student Entry





Relocate Tennis + New support space Demolition of Existing Buildings New Parking, Bus Drop, Parent Loop,

1. <u>How would you DESCRIBE MHS today?</u>

HOW WOULD YOU PAT INPUT **DESCRIBE MHS?** CAMPUS DENTITY LEARNING OUTDOOR SPACES SPACES PARKING OUTDATED **Describe Memorial High School**

Positive

- **High Performing** ullet
 - High performing student population Ο
 - More like a college prep atmosphere Ο

Trees and School Identity

- Ο
- Open feel to the campus Ο

Wayfinding with Colors

- School wings are color coded 0
- Grey, Red, Orange, Blue, Aqua, White, Green, etc. \bigcirc

Negative

- **Security**
 - Multiple entrances Ο

Learning spaces

- Small and not flexible \bigcirc
- **Damaged finishes** 0

Parking

Lack of parking and poorly organized

PAT Engagement / Input



Trees and outdoors spaces are part of the school identity

PAT GROUP DISCUSSION

2. What would you CHANGE about MHS?

WHAT WOULD YOU PAT INPUT CHANGE? Community Flexible Access Outdoor Learning Learning Alumni Spaces Wayfinding Graphics (color wings) **Describe Memorial High School**

Program and Campus Organization

- Group similar programs together
- Improved wayfinding from the parking lots Ο

Modernization and Flexibility ٠

- Modern college feel Ο
- Flexible and efficient learning spaces Ο
- Feels old and dirty, should be clean and fresh Ο
- Larger Classrooms with better technology Ο
- Eliminate lockers \bigcirc

Beautify the Outdoors •

- Don't just rely on landscaping that needs maintenance Ο
- Flexible shaded spaces Ο

Safety and Security

- Better perimeter security
- Safer and organized traffic flow 0

PAT Engagement / Input

PAT GROUP DISCUSSION

3. What should the FUTURE Memorial be?

School Identity + Branding

- Have a WOW factor
- Better display of Alumni graphics
- Art on display

Sense of Place = Desired Destination

- Welcoming for Community Access/Community Use Ο
- Easy to navigate the campus
- Connection to the outdoors

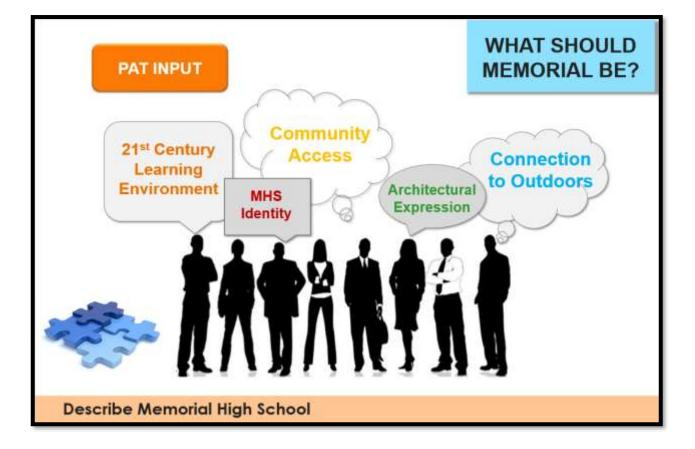
Flexible for Future

- 21st Century Learning Environments Ο
- Indoor AND Outdoor Learning Spaces Ο
- Accommodate the needs of Today's Learners Ο

Architectural Expression

- College feel 0
- Strong connection to the outdoors Ο
- Larger open space Ο
- Timeless feel so it doesn't get dated

PAT Engagement / Input




PAT GROUP DISCUSSION

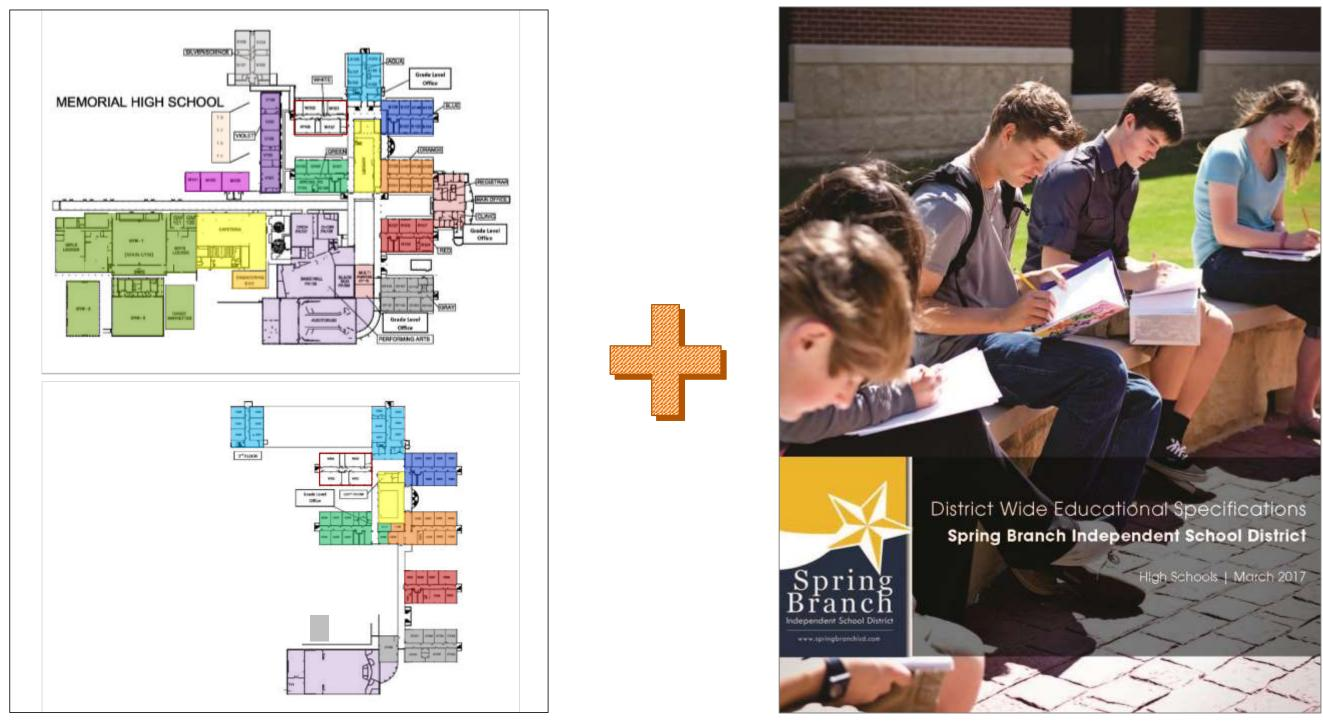
Agenda: PAT Meeting #2

5 mins:	1.	Welcome & Introductions + Overview PAT Charge PAT Process + Objectives/Goals Project Scope Project Schedule
5 mins:	2.	PAT Meeting #1: Recap Meeting Highlights and PAT Input Feedback
5 mins:	3.	MHS Program: Overview Program Elements
45 mins:	4.	MHS Schematic Design Considerations Site Plan Floor Plans Teaching and Learning
5 mins:	5	Closing Romarks

5. Closing Remarks

Wrap-up / Next Steps





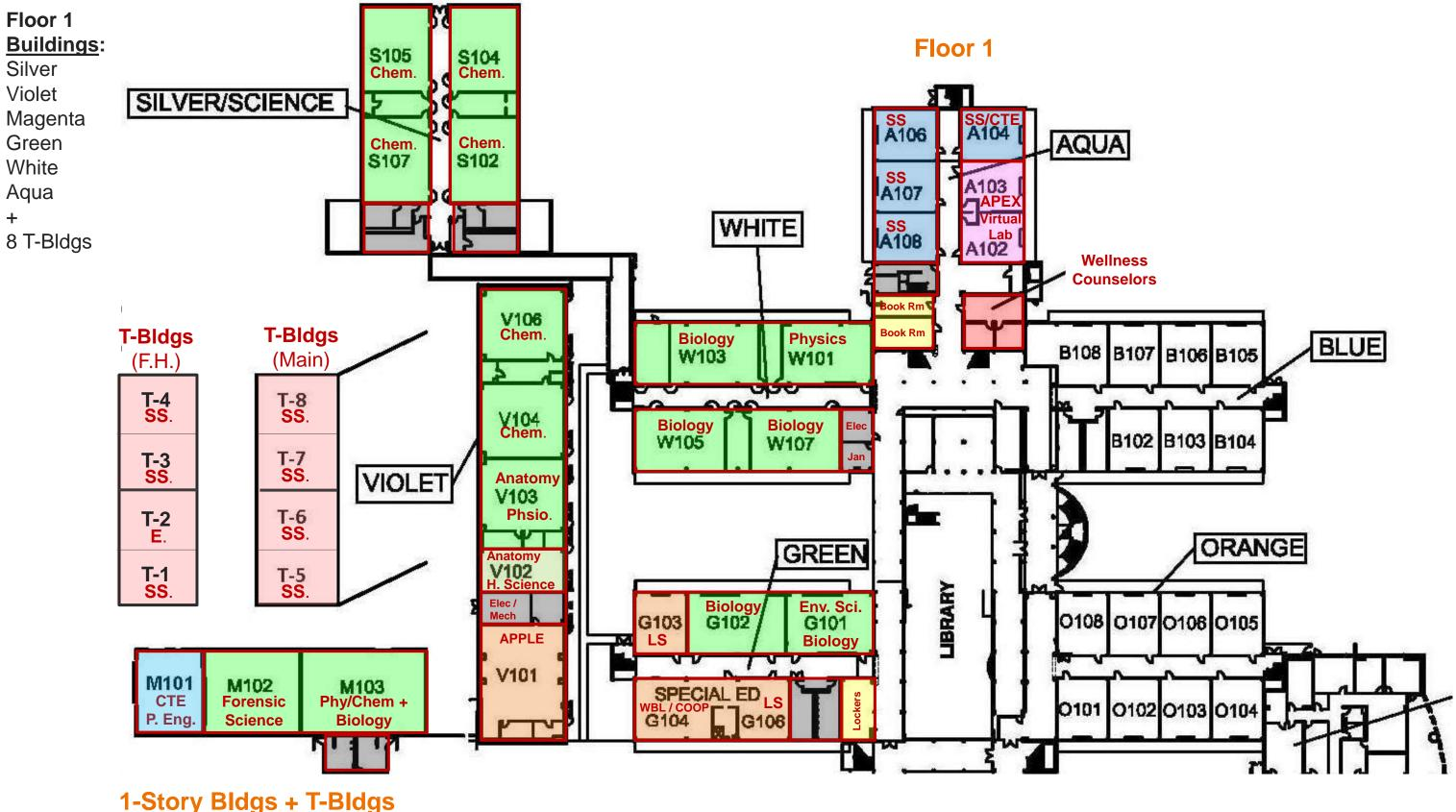
SBISD HS Education Specification

SBISD 2017 Capacity Study Data Baseline for Existing Condition

MHS Existing Campus + HS Education Specifications

Basis of Planning for New Construction + Renovations

Baseline Data



MHS Existing Condition

Buildings to be Removed (Floor 1 + 1-Story)

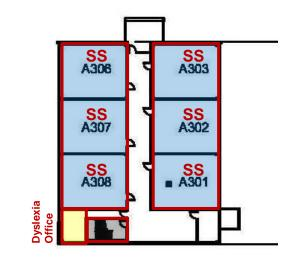
Floor 2

Buildings:

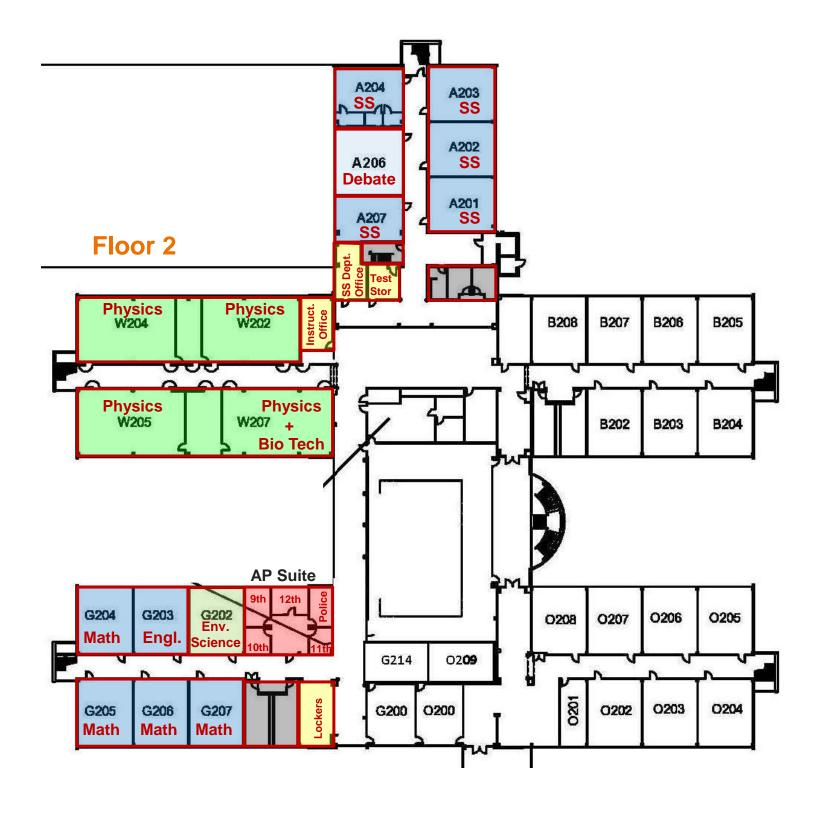
Green White

Aqua

Floor 3 **Buildings**: Aqua

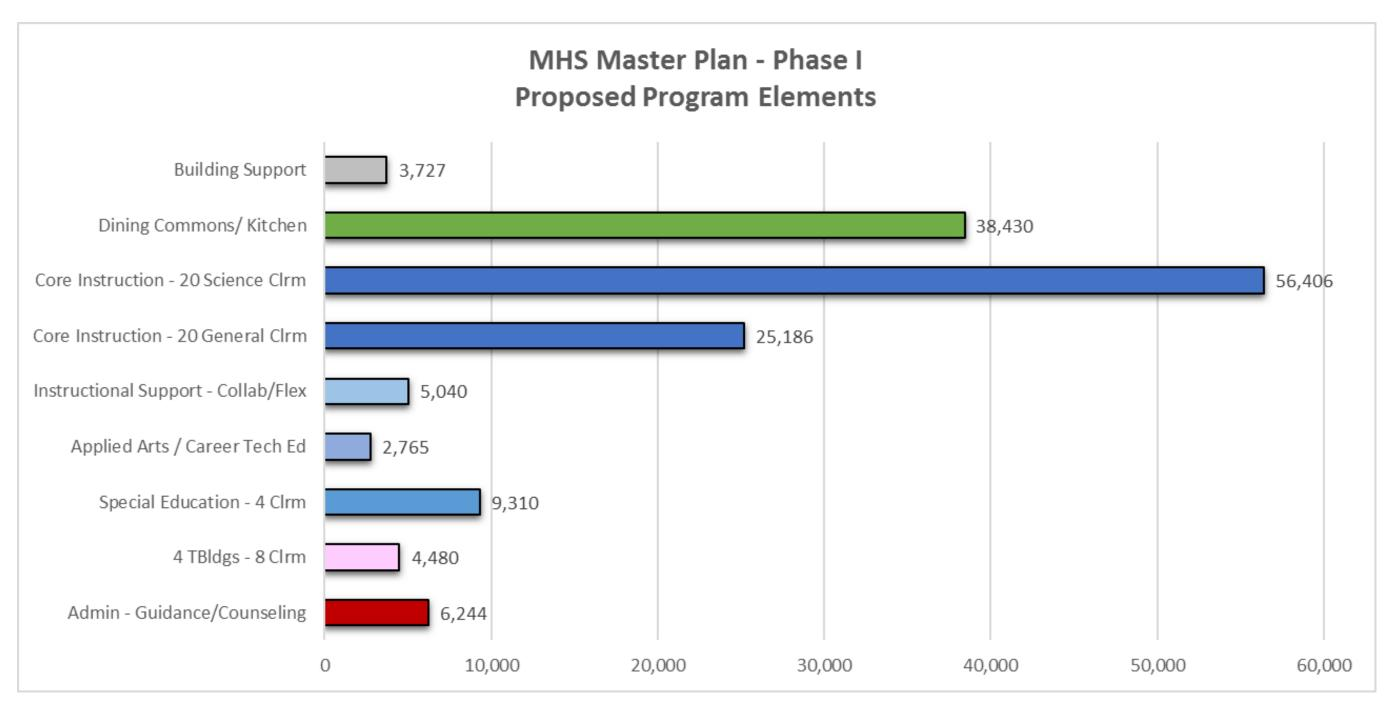


Floor 3



MHS Existing Condition

Buildings to be Removed (Floor 2 + 3)



MHS Master Plan, Phase-I: Proposed Program Elements

- MHS Existing Condition Consider Buildings Being Removed + T-Bldgs
- Apply HS Ed Specification for Phase-1 Components Classrooms, Dining/Kitchen, Admin, Collaboration/Flex, Special Education
- New Phase-I Building to house program elements that make sense in the Master Plan Condition
- Renovated Dining/Kitchen Building to house program elements that might be there long term <or> swing space prior Master Plan Phase II

MHS Phase-I Program Elements

New Building or Renovated Dining/Kitchen

Agenda: PAT Meeting #2

5 mins:	1.	Welcome & Introductions + Overview PAT Charge PAT Process + Objectives/Goals Project Scope Project Schedule
5 mins:	2.	PAT Meeting #1: Recap Meeting Highlights and PAT Input Feedback
5 mins:	3.	MHS Program: Overview Program Elements
45 mins:	4.	MHS Schematic Design Considerations Site Plan Floor Plans Teaching and Learning
5 mins:	5.	Closing Remarks Wrap-up / Next Steps





PAT Engagement

Group Discussion about Memorial High School

5 mins = Site Plan (Tennis)



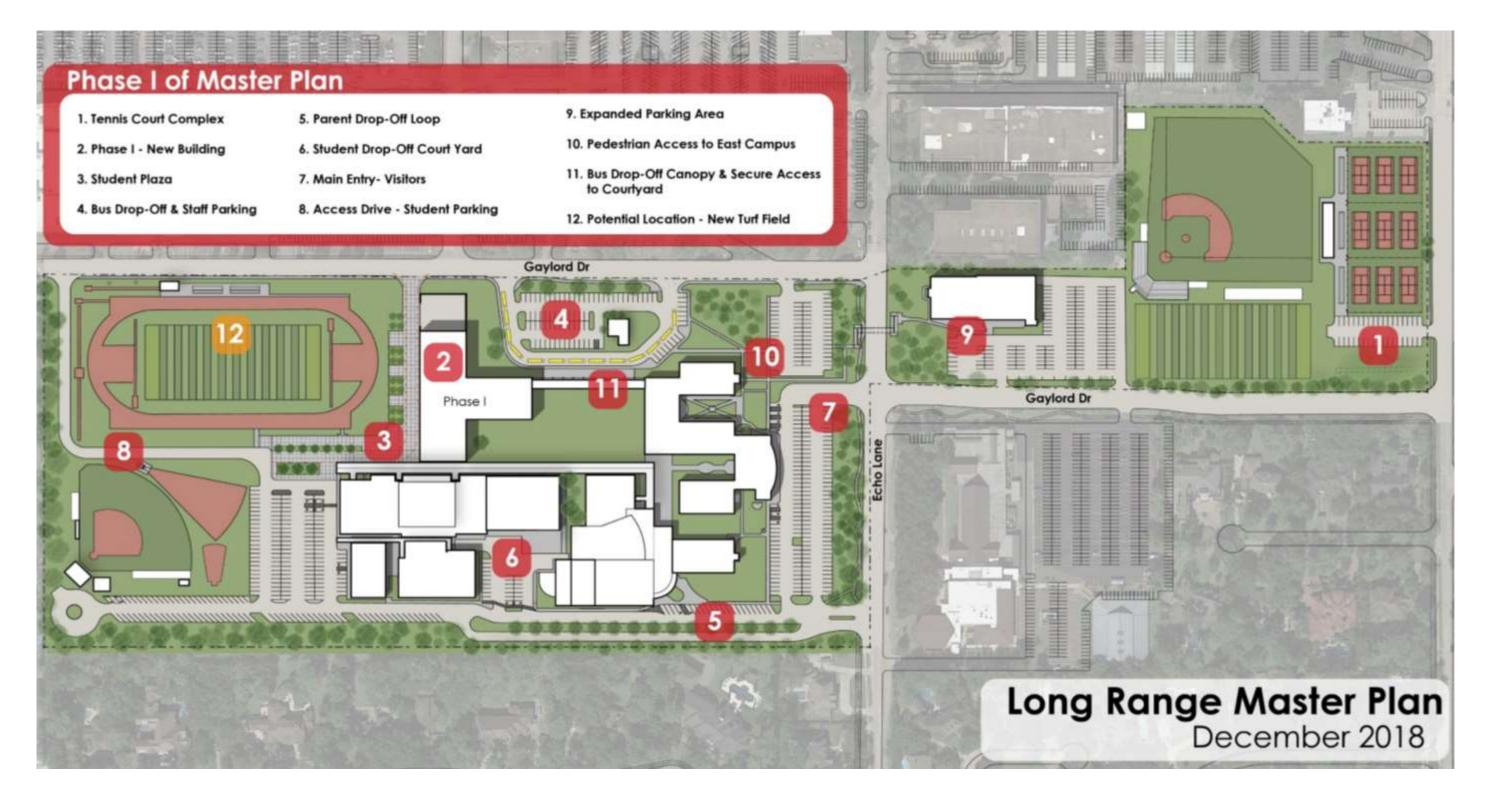
- Existing Campus Renovations
- New Building Plans

25 mins = Teaching and Learning



PAT Input

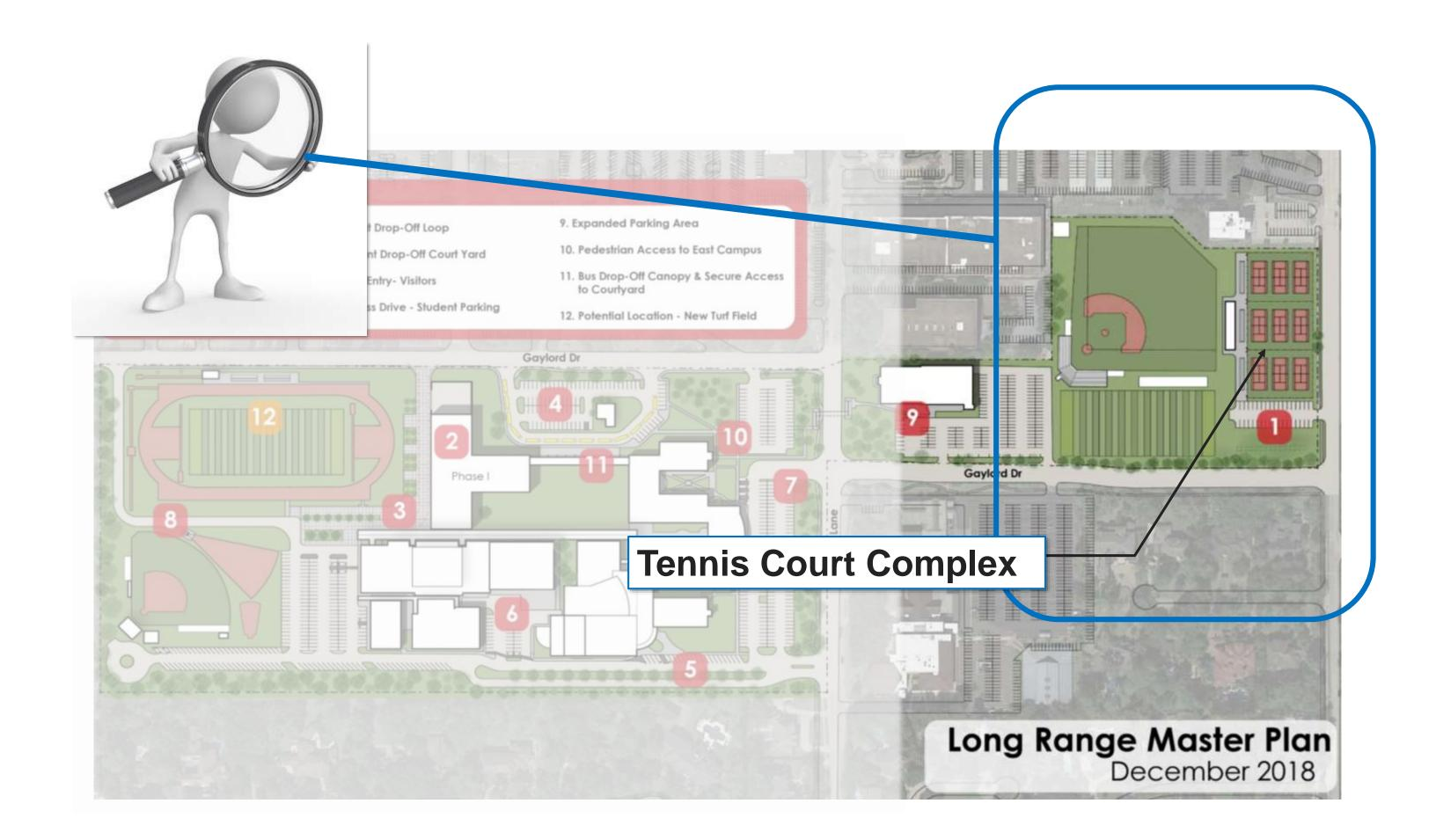
MHS Master Plan – Phase I

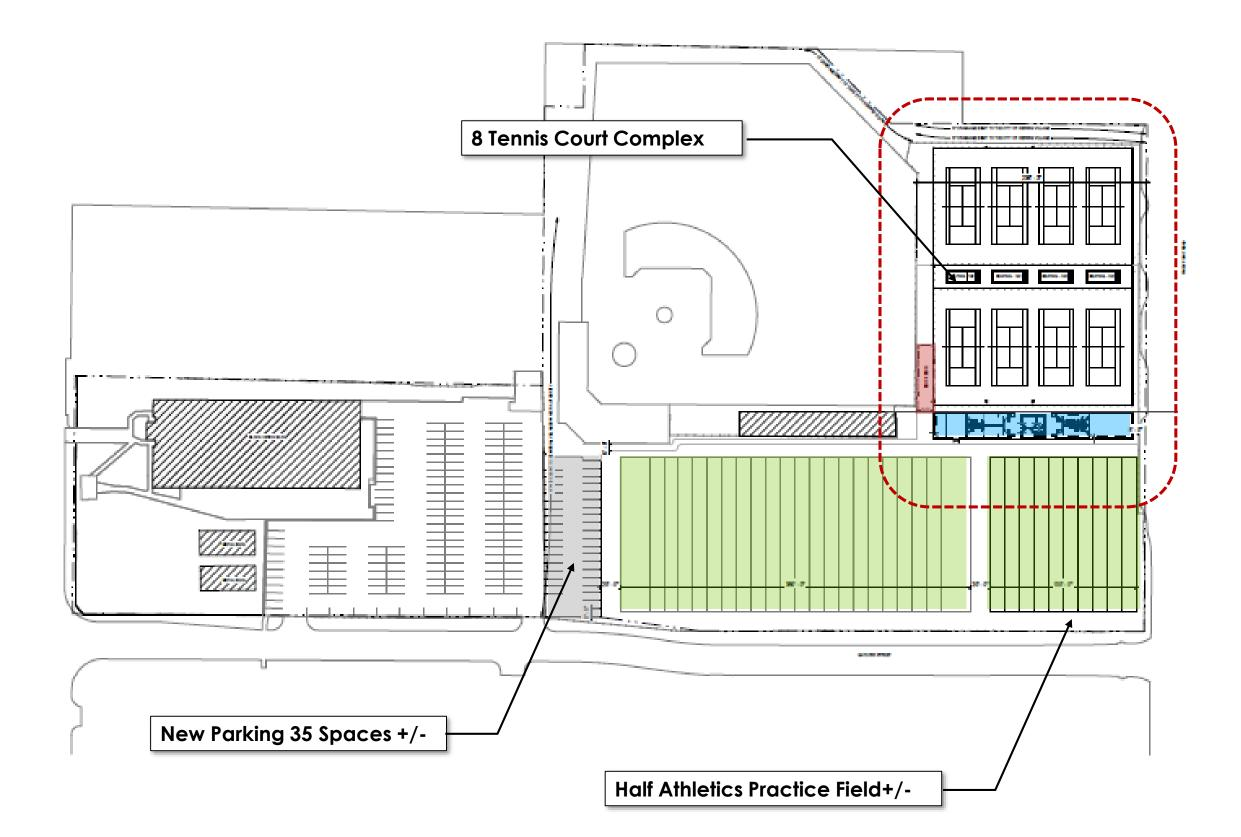


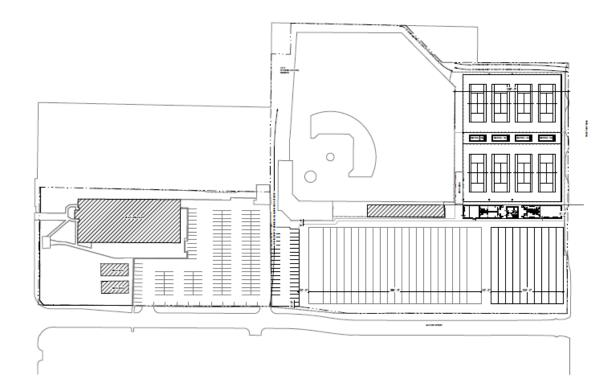
Design Studies



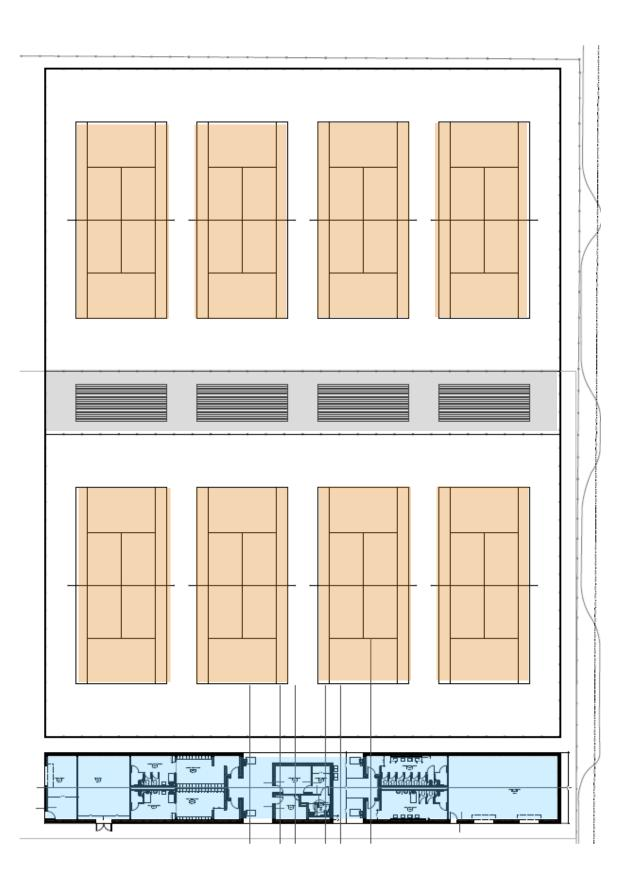
- 2. Existing Campus (Renovations to Current Dining Space)
- 3. Concept Floor (Plans I)







- 8 Tennis Courts
- Lighted Courts
- Covered Bleacher Seating
- Support Building
 - Tennis Locker Rooms Public Toilets Tennis Office W/Showers Tennis Equipment Storage Athletics Storage (Football) Building Mechanical





Ο

Ο

Memorial High School Schematic Design

Tennis Courts

Group Discussion:

Location

Parking

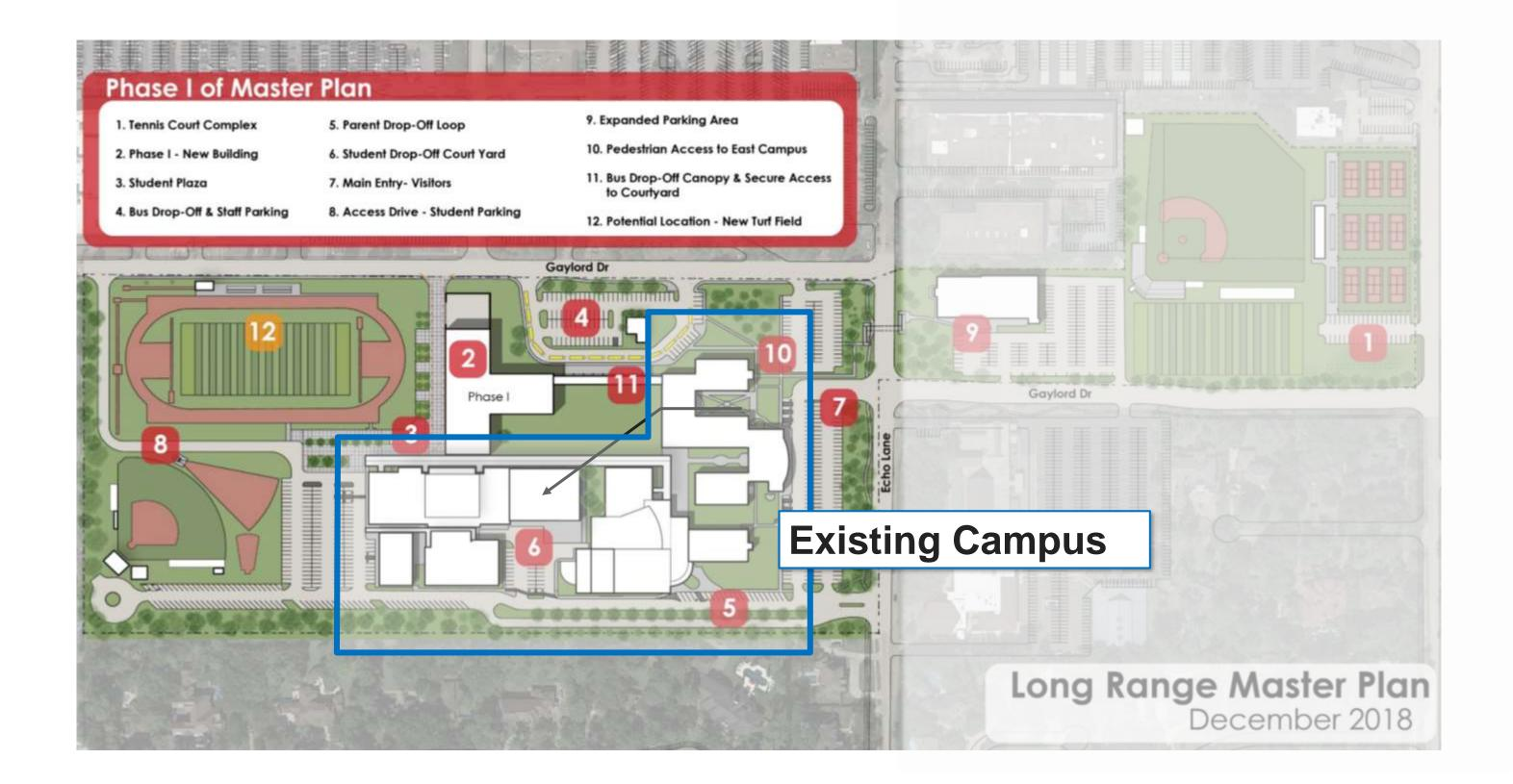
• Relationship to **Existing Fields**

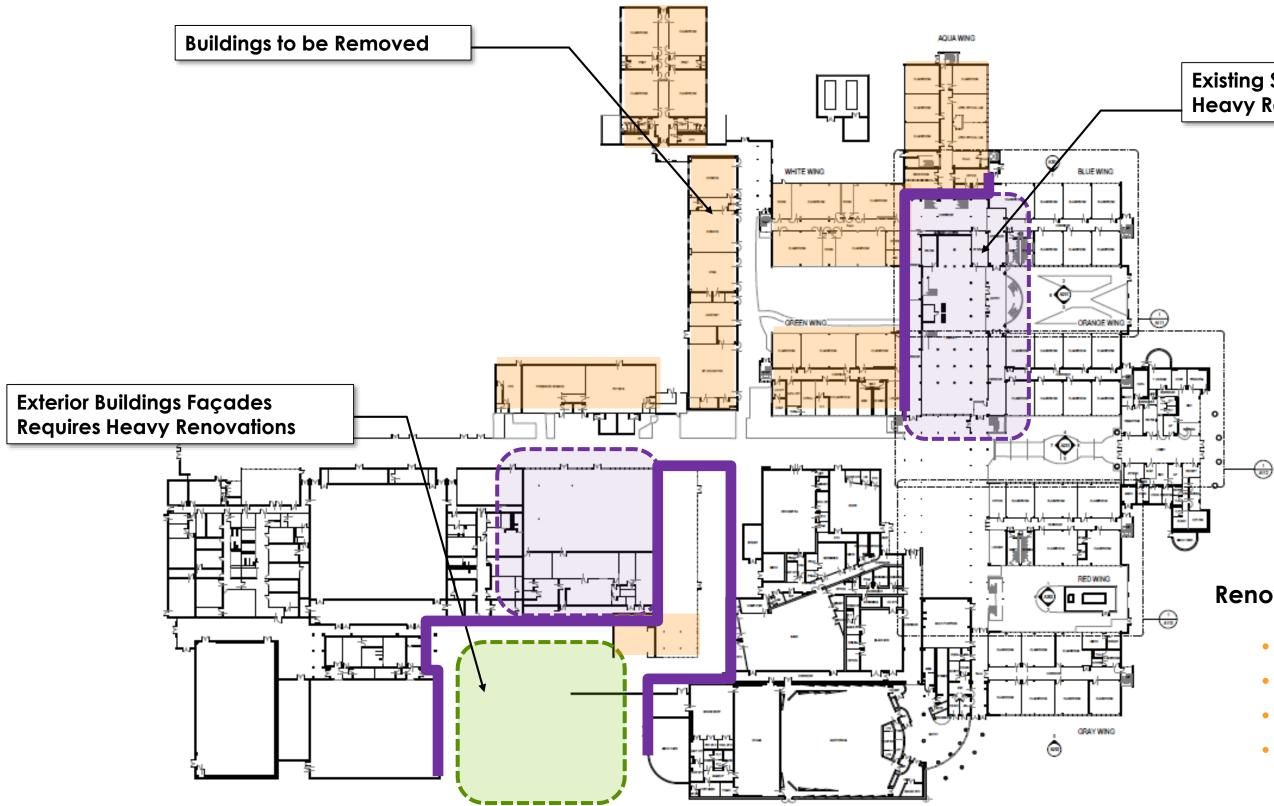
Design Studies

1. Tennis Courts



3. Concept Floor (Plans I)

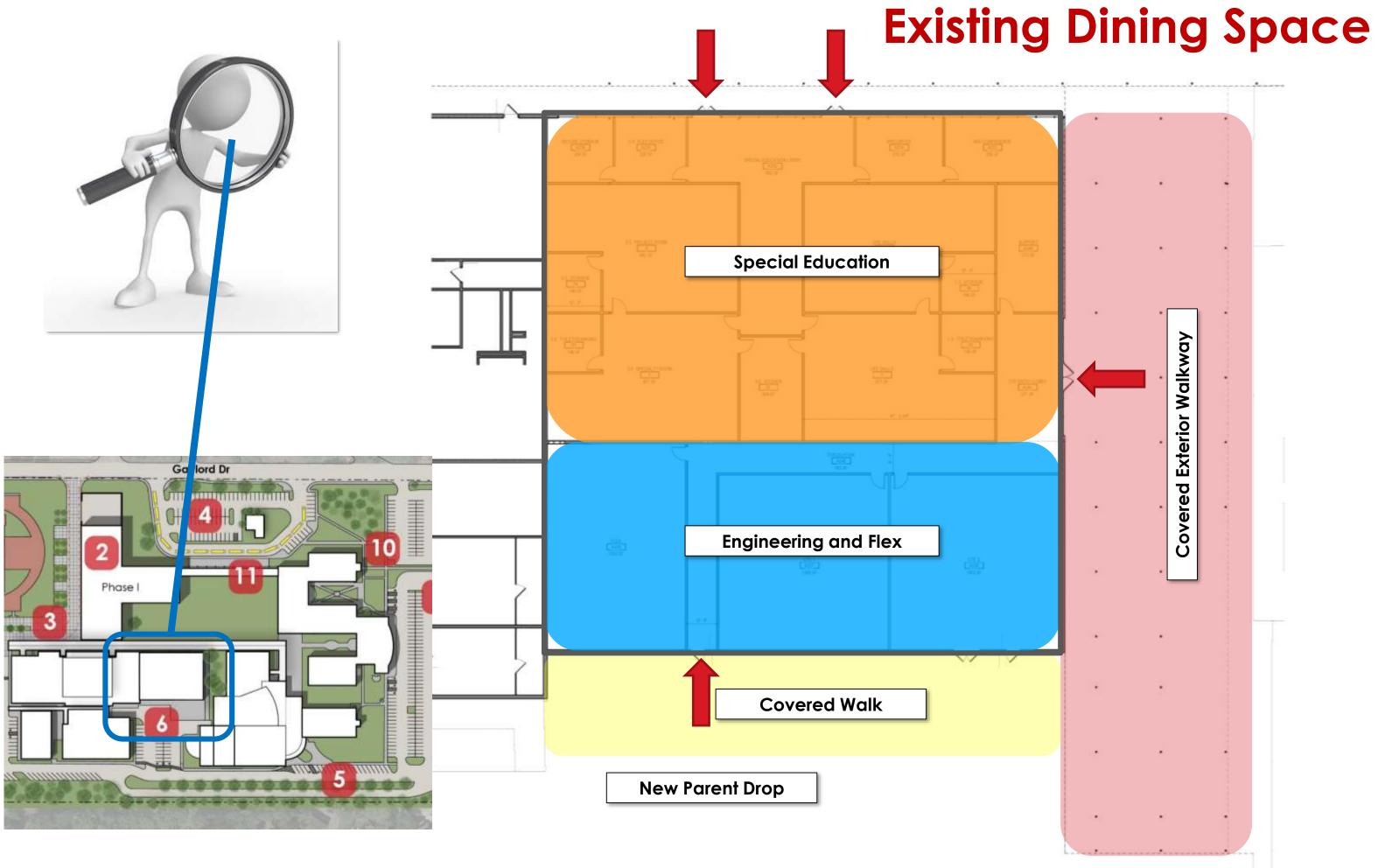


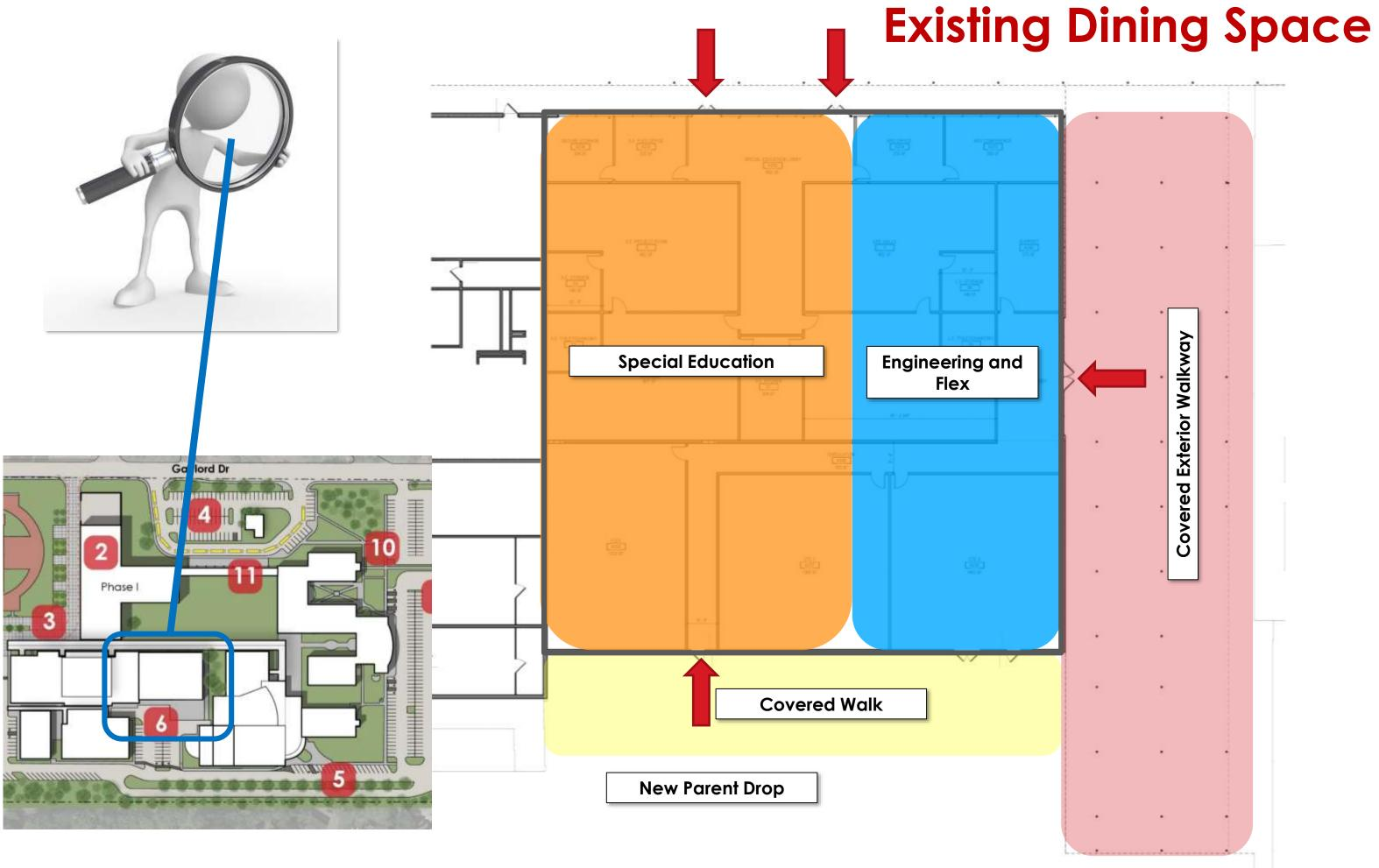


Existing Spaces Requiring Heavy Renovation

Renovations:

- Mechanical Upgrades
- Life safety
- Toilet Room Repairs
- Interior Painting and
 Flooring
- Exterior Painting



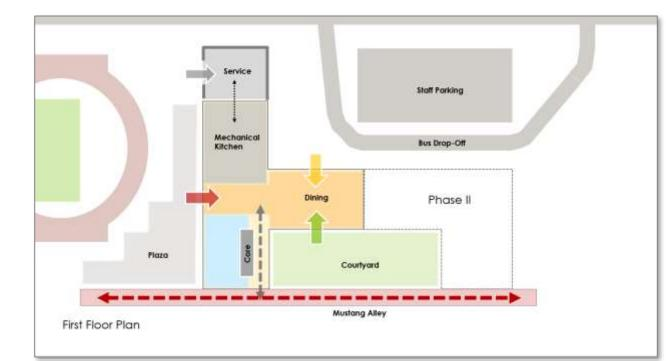


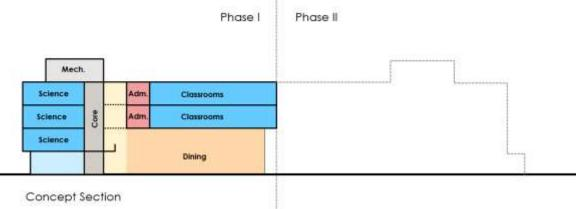
Design Studies

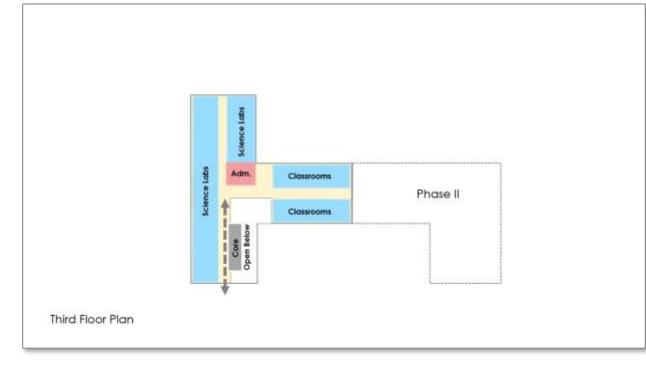
- 1. Tennis Complex
- 2. Existing Campus (Renovations to Current Dining Space)

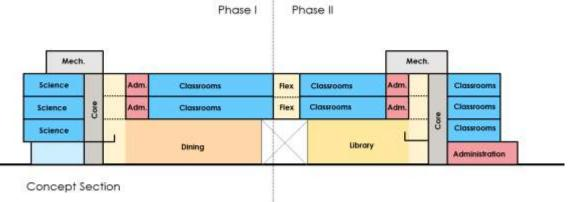


- 3. Concept Floor (Plans I)
- 4. Building Massing Studies (Phase I)

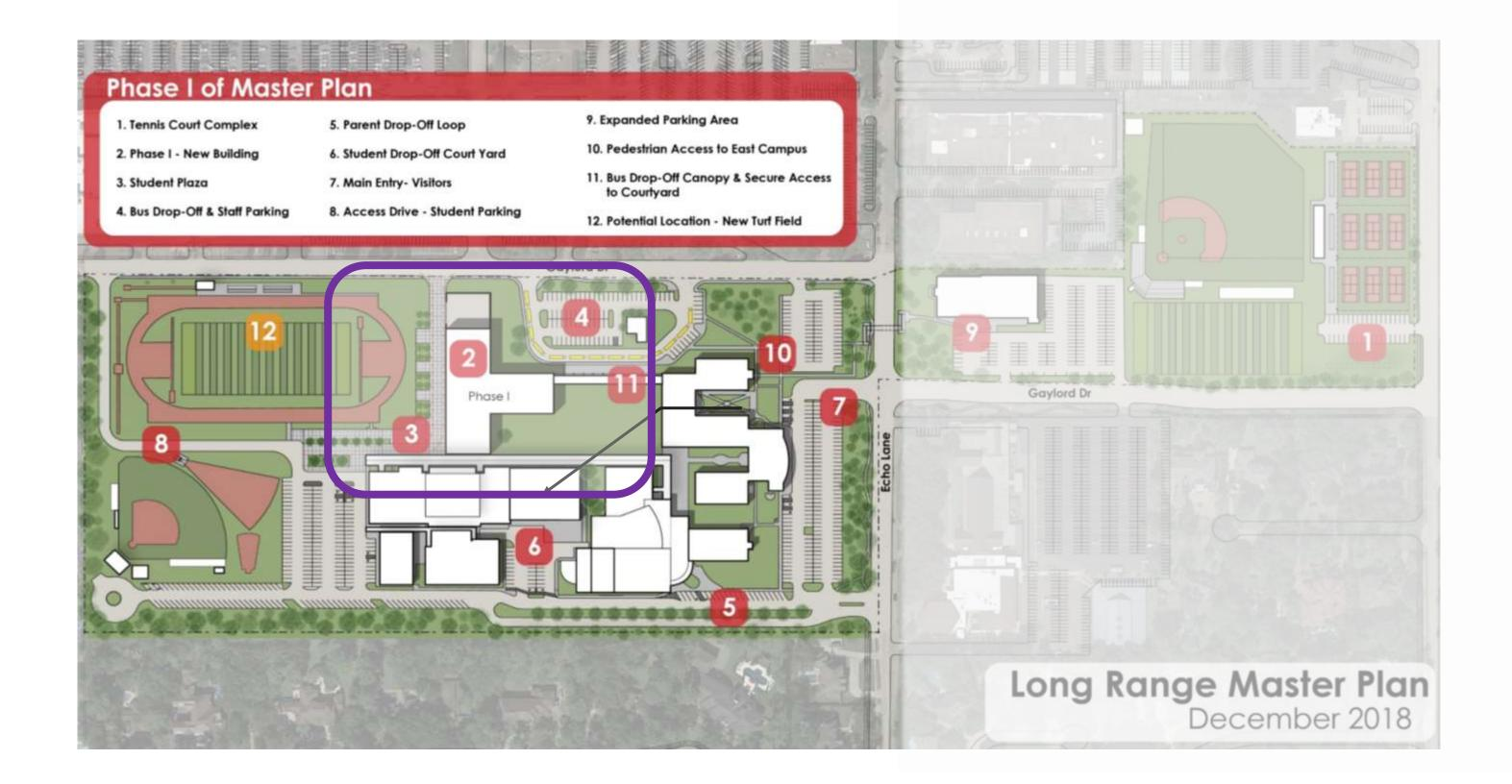


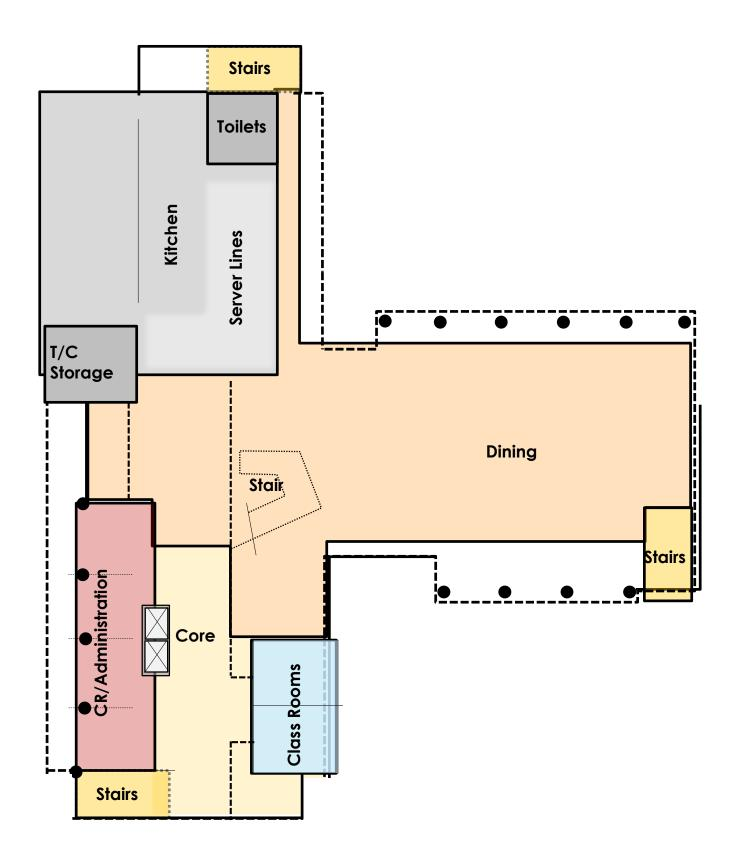


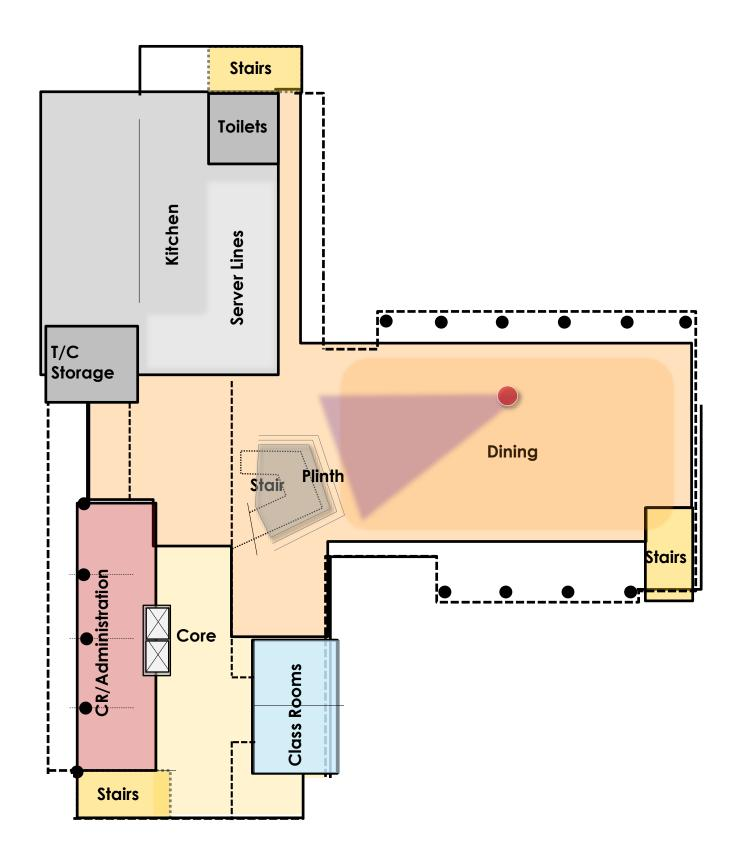


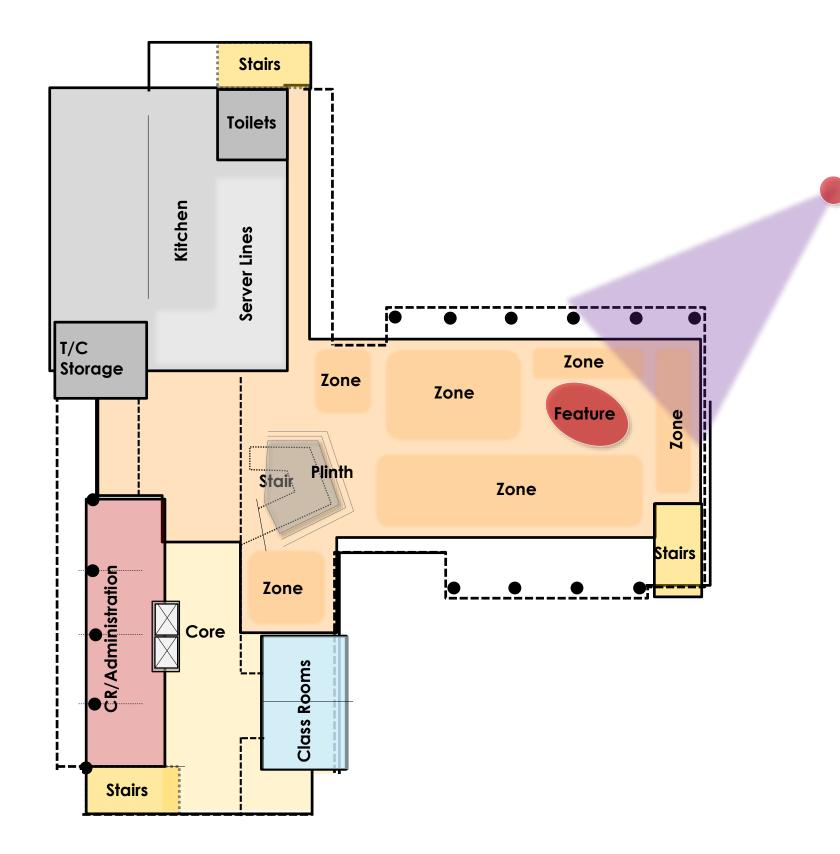


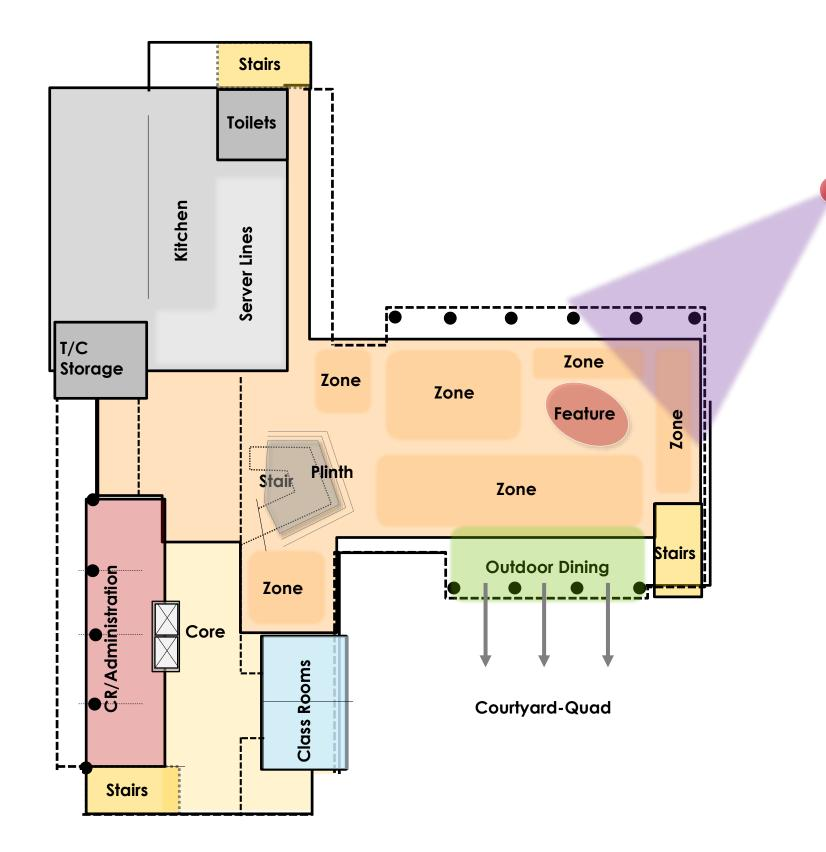


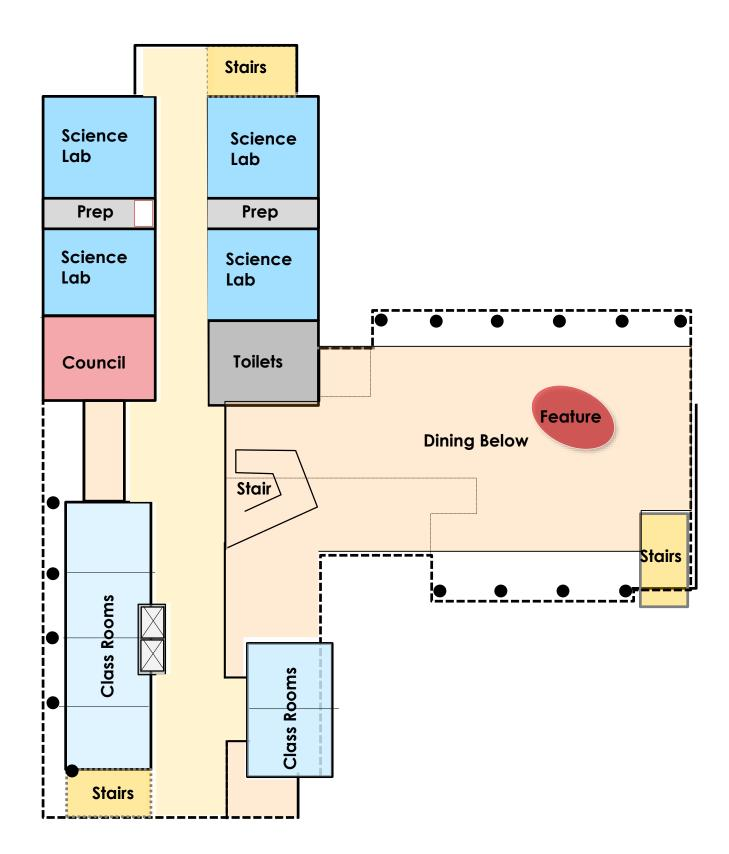




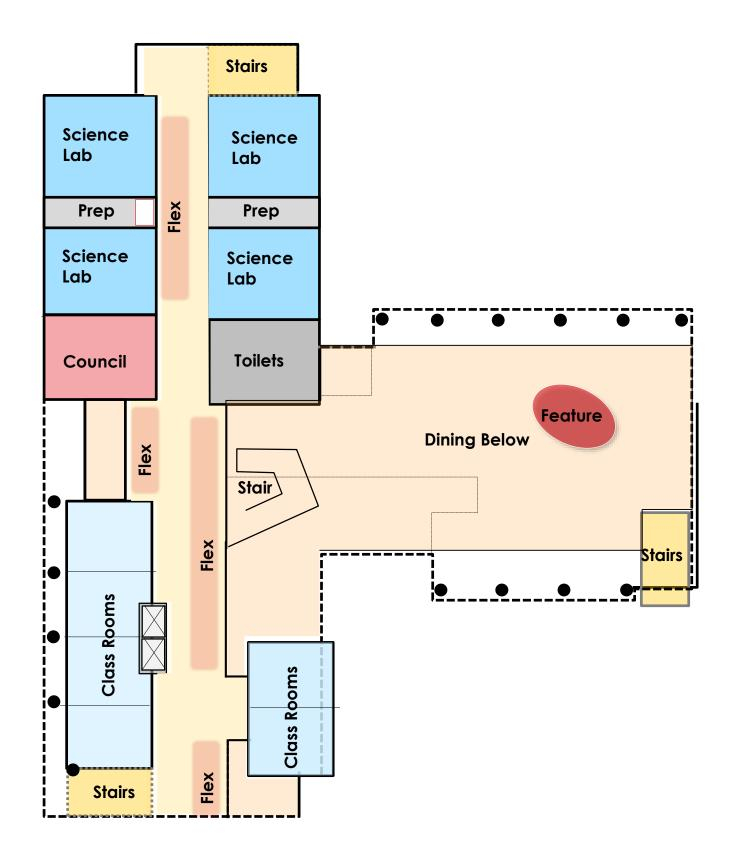




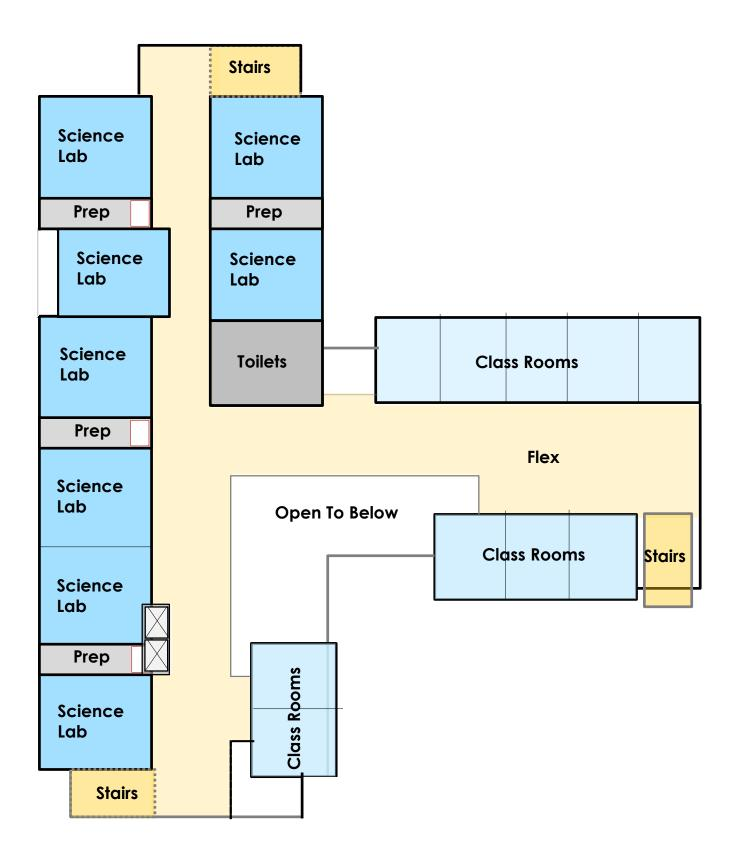




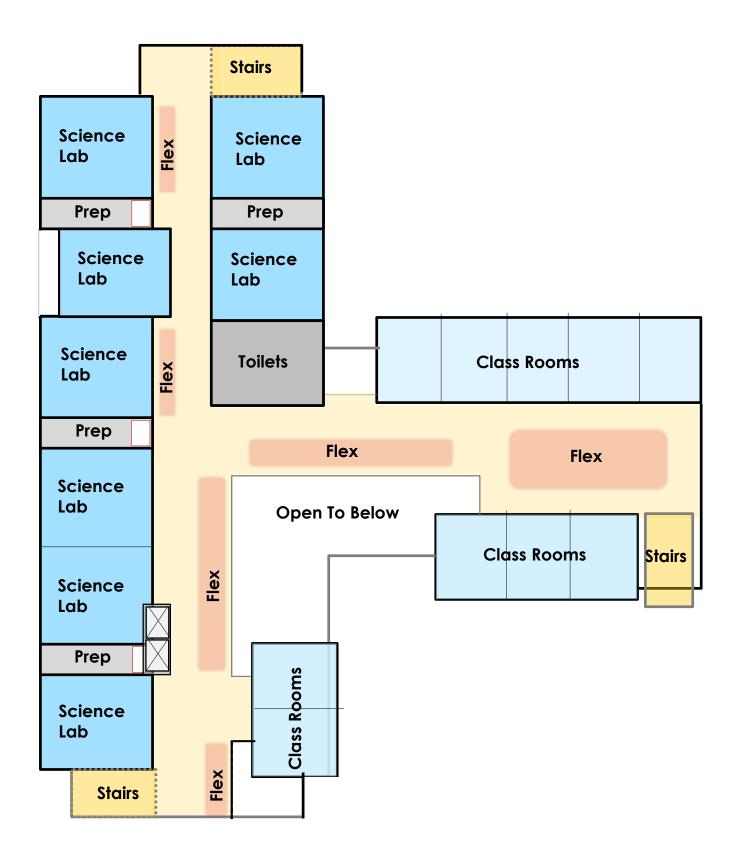
Second Floor Plan




Second Floor Plan




Third Floor Plan



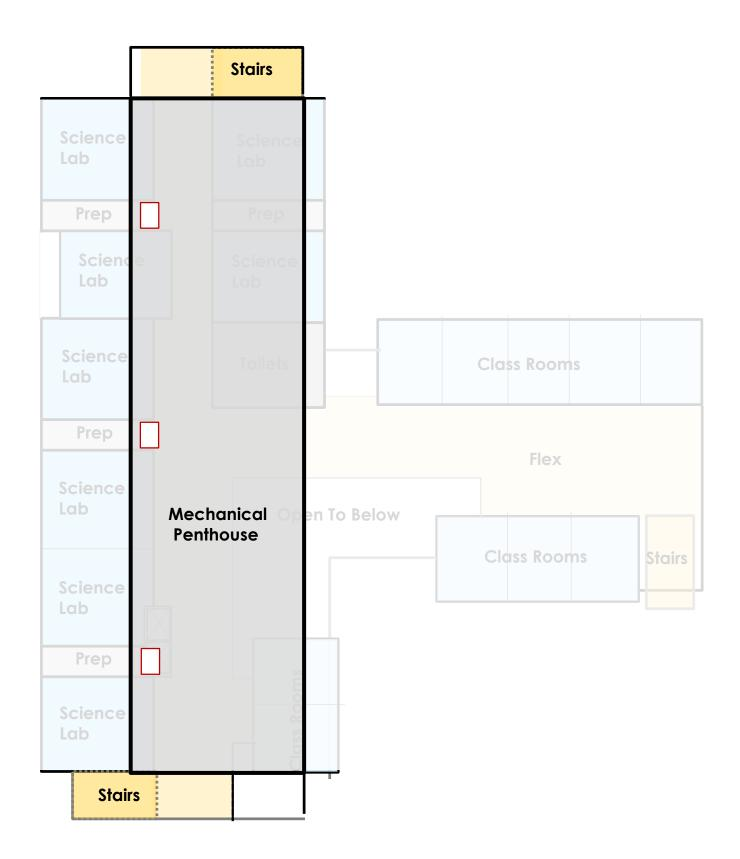
Third Floor Plan



Fourth Floor Plan



Fourth Floor Plan



Penthouse Plan



0

0

Ο

Memorial High School Schematic Design



Group Discussion:

Organization / Layout

Spatial Adjacencies

Flexibility





What activities do you anticipate needing to accomplish in the new space to facilitate:





Ο

Ο

Ο

Memorial High School Schematic Design

TEACHING AND LEARNING

...variety of teaching methods

...personalized learning for every student

...flexibility for group and individual work

Agenda: PAT Meeting #2

5 mins:	1.	Welcome & Introductions + Overview PAT Charge PAT Process + Objectives/Goals Project Scope Project Schedule
5 mins:	2.	PAT Meeting #1: Recap Meeting Highlights and PAT Input Feedback
5 mins:	3.	MHS Program: Overview Program Elements
45 mins:	4.	MHS Schematic Design Considerations Site Plan Floor Plans Teaching and Learning
5 mins:	5.	Closing Remarks Wrap-up / Next Steps

