2017 BOND PROJECTS – BOARD UPDATE

Landrum MS Replacement

Spring Branch Independent School District

Stantec Project No. 214000653 January 31, 2021



1) PROJECT TEAM:

Owner: Spring Branch ISD Assoc. Supt. For Operations: Travis Stanford SBISD Project No. 67213 Project Manager: Kris Drosche

Architect: Stantec Architecture, Partner-in-Charge: Jennifer Henrikson

Inc. Project Manager: Gary Dunn

CM@Risk: Durotech

2) GENERAL SCOPE OF WORK:

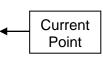
Replacement of Landrum Middle School with new 1100 student campus on existing site. Scope includes demolition of existing campus, added drainage detention, construction of new building and associated site work.

Off-Site Transition:

Conceptual studies have revealed on site transition is feasible.

3) BOND PLAN PROJECT TIMELINE:

PROJECT ADVISORY TEAM	JANUARY 2019 - NOVEMBER 2019
CM@R SELECTION	MARCH 2019
CONCEPTUAL SITE STUDY	AUGUST 2018 - DECEMBER 2018
SCHEMATIC DESIGN	JANUARY 2019 – MARCH 2019
DESIGN DEVELOPMENT	MARCH 2019 – MAY 2019
CONSTRUCTION DOCUMENTS	MAY 2019 – AUGUST 2019
PERMIT RECEIVED	MARCH 30, 2020
BIDDING / BOARD APPROVAL	SEPTEMBER 2019 – NOVEMBER 2019
CONSTRUCTION PHASE	DECEMBER 2019 – OCTOBER 2021
OCCUPANCY	JUNE 2021 – AUGUST 2021



4) PROJECT STATUS OVERVIEW

Project is in Construction Phase.

5) PAST 2-4 WEEKS PROJECT HIGHLIGHTS / MILESTONES:

- Underground storm pipe installation complete for Phase I
- Exterior Masonry nearing completion
- Exterior glazing systems nearing completion
- Interior glazing systems ongoing

- Interior Drywall complete Areas A-D
- Ceiling Grid installation
- MEP and Data Cabling installations ongoing thru out
- Kitchen walk in cooler/freezer installation
- Classroom casework installation Areas A-C
- Terrazzo flooring nearing completion
- Building permanent power now active
- Interior wall finishes underway

6) <u>NEXT 2-4 WEEKS PROJECT HIGHLIGHTS / MILESTONES</u>:

- Complete Exterior Masonry
- Complete Terrazzo flooring
- Complete interior wall framing and drywall all areas
- Continue Ceiling installations
- Continue Exterior glazing systems
- Continue MEP and Data Cabling installations
- Continue Casework installation
- Continue Kitchen Equipment installation
- Continue Interior glazing system installation
- Continue Interior wall finishes

7) PHOTOGRAPHS:

Wall tile in Locker Room shower rooms




View down to CTE Flex Area from 3rd floor



Science classroom interior




Corridor outside gyms



Interior of Gym




Dining Interior from 2nd floor walkway, Terrazzo flooring install ongoing



Auditorium Entry viewed from 2nd floor Admin windows



Events Courtyard. 3 recesses in brick to receive graphic tiling



View down Learning Stair to Dining from 2nd floor

